

# San Benito County Workforce Development Board

Proud Partners of America<sup>\*</sup>sJobCenter of California<sup>\*</sup> **1111 San Felipe Road, Suite 107, Hollister, CA95023** Office: (831) 637-JOBS (5627) • <u>www.sbcjobs.org</u> • FAX (831) 637-0996

## SAN BENITO COUNTY WORKFORCE DEVELOPMENT BOARD (WDB) Executive Committee

## AGENDA

Tuesday, May 9, 2023 at 3:00 P.M.

DUE TO THE EXPIRATION OF THE EXECUTIVE ORDER N-29-20, ALL MEETINGS WILL BE HELD ON-SITE. WDB MEMBERS WILL ATTEND ALL MEETINGS IN PERSON AT:

**Community Services & Workforce Development** 

America's Job Center of CA

1111 San Felipe Road, Suite 107, Hollister, CA 95023.

Members of the Public may continue to participate remotely by accessing the following link:

Join via Zoom

https://us06web.zoom.us/j/84611179507?pwd=d3AyU0tHVEUzN1gwMkF3bnBLTmduUT09

Meeting ID: 846 1117 9507 - Passcode: 007833

**By Mobile:** +16699006833,,84611179507#,,,,\*007833# US (San Jose) +14086380968,,84611179507#,,,,\*007833# US (San Jose)

## Join in Person: America's Job Center: 1111 San Felipe Rd, Ste. 107, Hollister, CA 95023

I. <u>Welcome, Introductions & Roll Call</u>: Roll was taken to determine excused absences for attendance requirements. Individuals who called in were excused by the chair.

Qu	orum Met: Yes 🗆 No 🛛	□ U=	Unexcused					
	Representing the Private Sector (PR)         Representing the Public							
	Bianchi, Richard, Chair/		Para, Karen, <i>Secretary</i> <i>Lizz Turner</i> ( <i>Alt</i> )		Bobsin, Kendra, <i>Treasurer</i> Nancy Barocio (Alt)		Rubalcava, Lupe Beverly Sunshine (Alt)	
	Frowein, Chuck, <i>Vice Chair/</i> Joanne Kim (Alt)		Sanchez-Turner, Lizz/ Karen Para (Alt)		Leonor, Nelson James Dion (Alt)			

## II. General Information:

A. <u>Public Comment Period</u>: Select the "Participants Tab" and click "Raise Hand" icon, the zoom facilitator will unmute you when your turn arrives. Guests may introduce themselves



ADA / Equal Opportunity Employer / Program Auxiliary Aids and Services are available upon request to individuals with disabilities. *Some conditions may apply*. For TTY access call: (831) 637-3265



and request to comment on any non-agenda items. Time is limited to three (3) minutes per guest unless the board determines that more time is needed.

## B. <u>Amendments to the Agenda:</u>

**III.** <u>CONSENT ITEMS</u>: All items will be voted on as a whole without discussion and approved unless the board wishes to discuss further. The board may request to pull the item for discussion and place the item on the Regular Agenda.

## A. Meeting Minutes:

- 1. <u>Executive Committee</u>: Approve the February 14, 2023 and March 14, 2023, Ex Committee meeting minutes. (Enclosed). *Action Required*
- 2. **Full WDB**: Receive the April 11, 2023, full WDB meeting minutes for board information. (Enclosed)
- 3. <u>Youth Committee</u>: Receive the February 14, 2023 meeting minutes board information. (Enclosed)
- 4. <u>Business Services Committee</u>: Receive the February 16, 2023 meeting minutes for board information. (Enclosed).
- B. <u>Layoff Aversion Services/Rapid Response Report/Business Services Report:</u> Receive the report for April 2023. (Enclosed).
- C. <u>Labor Market/Unemployment and Economic Summary</u>: Receive the report for March, 2023. (Enclosed).
- D. **Fiscal Report:** Receive the WDB expenditure report through March, 2023. (Enclosed)
- E. <u>Information Notices & Directives</u>: Receive most recent Workforce Services Directives <u>WSD22-11-WSD22-14</u>, Information Notices WSIN22-36-WSIN22-<u>42</u>. (Enclosed).
- F. <u>PY 2021 Performance Scores</u>: Receive the PY 2021 Performance Scores. (Enclosed)

## IV. <u>REGULAR AGENDA/ACTION ITEMS</u>:

- A. <u>Request for Proposal (RFP) for Youth Services</u>: Receive an update from staff on the request for proposal for Youth Services.
- B. <u>Board Membership</u>: Any applications received will be reviewed for appointment to the board. There are three (4) current vacancies are: one (2) Private Sector Representatives, and two (2) Public Sector Representatives: (1) Labor Organization, (1) Community Based Organization.
- C. <u>Nomination Committee</u>: The Nomination Committee will present a slate of officers for fiscal year 2022/2023. *Action Required*.
- D. <u>Regional Coordination</u>:
  - <u>Regional Equity Recovery & Partnerships (RERP)</u>: Staff will provide a presentation on RERP. and <u>Prison to Employment (P2E)</u>: Staff will provide a presentation on the P2E. (Enclosed)
  - 2. <u>Career Pathway Mapping</u>: Receive the Career Pathway project synopsis. (Enclosed)

- E. <u>WDB Strategic Plan</u>: Discuss holding a Strategic Planning meeting with board members and select a date.
- F. <u>Committee Updates</u>:
  - 1. <u>Executive Committee</u>: Receive an update on the meeting held today at 2 P.M. to discuss next year's retreat and the strategic goals.
  - 2. <u>Business Services Committee (BSC)</u>: Committee needs to meet to update the BSC goals.
  - 3. Youth Committee: The next meeting is scheduled for today, May 9, 2023 at 4 P.M.
  - 4. <u>Membership Committee:</u> Received an update on recent recruitment efforts.

## V. ADDITIONAL INFORMATION:

- A. <u>New Board Member Orientation</u>: Scheduled for May 18, 2023 at 3:00 P.M. via Zoom.
- VI. <u>ADJOURNMENT</u>: To the next Executive Committee meeting on June 13, 2023 at 3:00 P.M.

## SAN BENITO COUNTY



Health & Human Services Agency

COMMUNITY SERVICES & WORKFORCE DEVELOPMENT 1111 SAN FELIPE ROAD, SUITE 107 • HOLLISTER, CA 95023 (831) 637-9293 • FAX (831) 637-0996

## San Benito County Workforce Development Board Executive Committee Meeting 1111 San Felipe Road, Suite 107 - Hollister, CA 95023 February 14, 2023 @ 3:00 P.M.

MINUTES

I. Roll Call: Roll call was taken to determine unexcused absences from attendance requirements.

Qu	Quorum Met: Yes 🛛 No 🗆 U=Unexcused									
	Representing the F	Private	e Sector (PR)		Representing	; the	Public			
			Para, Karen,		Bobsin, Kendra,		Rubalcava, Lupe			
$\boxtimes$	Bianchi, Richard, <b>Chair/</b>	$\boxtimes$	Secretary Lizz Turner	$\boxtimes$	Treasurer Nancy	$\boxtimes$	Beverly Sunshnine			
			(Alt)		Barocio (Alt)		(Alt)			
$\boxtimes$	Frowein, Chuck, <b>Vice</b>	$\boxtimes$	Sanchez-Turner,	$\times$	Leonor, Nelson					
	Chair/ Joanne Kim (Alt)		Lizz/Karen Para (Alt)		James Dion (Alt)					
Sta	Staff: Sylvia Jacquez, Ruby Soto, Enrique Arreola, Lizz Sanchez-Turner									
Gue	ests: Nancy Barocio									

Chair, Richard Bianchi, called the meeting to order at 3:07 P.M.

- II. GENERAL INFORMATION:
  - A. **<u>Public Comment Period</u>**: No public comments were received.
- III. <u>CONSENT AGENDA</u>: Items as a whole may be voted on. For any item the board wishes to discuss further, the board may request it to be pulled and placed in the Discussion/Action Items. *M/S/C Kendra Bobsin/ Karen Para* 
  - A. Layoff Aversion Services/Rapid Response Report/Business Services Report: Receive the report for January 2023.
  - B. Labor Market/Unemployment and Economic Summary: Receive the California Unemployment Report for January 2022.
  - C. <u>Information Notices & Directives</u>: Receive most recent Workforce Services Directives <u>WSD22-</u> <u>06-WSD22-07</u>, Information Notices <u>WSIN22-18-WSIN22-24</u>.
  - D. Meeting Minutes:
    - 1. <u>Executive Committee</u>: Receive November 8, 2022, Ex Committee meeting minutes for board review and approval. *M/S/C Kendra Bobsin/ Karen Para*
    - 2. **Full WDB**: Receive the January 10, 2023 full WDB meeting minutes are enclosed for board information.

## IV. REGULAR AGENDA/ACTION ITEMS:



ADA / Equal Opportunity Employer / Program Auxiliary Aids and Services are available upon request to individuals with disabilities. Some conditions may apply. For TTY access call: (831) 637-3265



- A. <u>Resolution for Remote Meetings</u>: Adopt AB361 Resolution to continue hybrid meetings. February is the last month for virtual meetings. *M/S/C Kendra Bobsin/ Karen Para* Enrique stated moving forward after the expiration of AB361 on 2/28/2023 all meetings will be on site. Next meeting set to be in person.
- Board Membership: No applications were received or reviewed for appointment to the board. Update was provided on the current vacancies are: (1) Private Sector Representatives: (1) Small Business and Public Sector Representatives: (1) Labor Organizations; (1) Department of Rehabilitation.
  - a. <u>Term Expiration</u>: The term of Richard Bianchi expired on January 14, 2023. He has agreed to another 3-year term. Review and approved application. *M/S/C Karen Para/Kendra Bobsin*
- C. <u>Policy & Procedure- On the Job Training (OJT)</u>: Reviewed and approved the amendment to the OJT policy to add the OJT Temporary Waiver WIOA Section 134 (c)(3)(H)(i), to allow reimbursement of up to 90 % of OJT costs for businesses with 50 or fewer employees effective November 18, 2022 and expires June 30, 2023. *M/S/C Kendra Bobsin/Karen Para*
- D. <u>Regional Executive Committee Meeting</u>: Discussed potential dates and times to attend a regional executive committee meeting with the North Central Coast region. Proposed dates for March, the week of March 20, 2023, or March 27.2023, coordination with the other boards proposing a Tuesday or Thursday.
- E. <u>Regional and Local Plan Update:</u> Staff provided an update on the listening sessions held on February 7, 2023, for the regional and local workforce plans that are due on March 31, 2023. Gave date deadlines to have draft completed by February 24, 2023, needs to be available for 30-day comment period.
- F. Committee Updates: Committee List for FY 22/23.
  - 1. <u>Executive Committee</u>: Committee members need to schedule a meeting to discuss next year's retreat and the strategic goals, proposed a separate meeting with more time to discuss topics.
  - 2. <u>Business Services Committee (BSC)</u>: Staff or committee members provided an update on scheduling a meeting to discuss strategic goals. Meeting scheduled for February 16, 2023, and full report next board meeting.
  - 3. <u>Youth Committee</u>: The next WDB Youth Committee meeting was scheduled for February 14, 2023 at 4pm. Committee member provided an update on currently there is no funding available for a current Summer Youth Program and will be pursuing funds for Summer Youth Employment Program for next summer.
  - 4. <u>Membership Committee:</u> Committee members provided an update on recent recruitment efforts. Committee members have a scheduled meeting for February 21, 2023, at 9 AM to discuss recruitment plan.
- G. <u>Request to add in item: Youth Request for Proposal:</u> Staff provided a memo regarding a timeline of submittal and the intent for qualified contractors to solicit proposals from to provide WIOA Youth Related Services. *M/S/C To accept this item as an action item: Karen Para/Lupe Rubalcava* 2<sup>nd</sup> *M/S/C Approval for releasing the RFP: Karen Para/Lupe Rubalcava*

## V. ADDITIONAL INFORMATION:

- A. <u>Rock the Mock:</u> Information was provided for the 4<sup>th</sup> Annual Rock the Mock with San Benito High School (SBHS) will take place March 21, 2023, from 10:30 am-12:30 pm. They are seeking professionals and community members to interview and provide feedback to our students in a mock interview setting.
- B. <u>Youth Expo 2023</u>: Information was provided for the Hollister Downtown Association is hosting Youth Expo on March 4, 2023, Staff will be attending to promote services.

## VI. ADJOURNMENT: M/S/C Karen Para/Lizz Sanchez Turner

Executive Committee next meeting is scheduled for March 14, 2023, at 3pm.





Health & Human Services Agency

COMMUNITY SERVICES & WORKFORCE DEVELOPMENT 1161 SAN FELIPE ROAD, BLDG. B • HOLLISTER, CA 95023 (831) 637-9293 • FAX (831) 637-0996

## SAN BENITO COUNTY WORKFORCE DEVELOPMENT BOARD (WDB)

**Executive Committee Meeting** 

## **MINUTES**

## Tuesday, March 14, 2023 at 3:00 P.M.

I. <u>Welcome, Introductions & Roll Call:</u> Roll call was taken to determine excused absences for attendance requirements. Individuals who called in were excused by the chair.

Qu	orum Met: Yes 🗆 No 🛛	□ U=	Unexcused					
	Representing the Private Sector (PR)         Representing the Public							
	Bianchi, Richard, Chair/	$\boxtimes$	Para, Karen, <i>Secretary</i> Lizz Sánchez Turner ( <i>Alt</i> )	$\boxtimes$	Bobsin, Kendra, <i>Treasurer</i> Nancy Barocio (Alt)	X	Rubalcava, Lupe Beverly Sunshine (Alt)	
	Frowein, Chuck, <i>Vice Chair/</i> Joanne Kim (Alt)	$\boxtimes$	Sánchez Turner, Lizz /Karen Para (Alt)		Leonor, Nelson James Dion (Alt)			
Staf	f: Andi Anderson, Enrique Arreo	la, Sylv	via Jacquez, Ruby Soto					

## II. General Information:

- A. **<u>Public Comment Period</u>**: No public comments were received.
- **III.** <u>CONSENT AGENDA</u>: Items as a whole may be voted on. For any item the board wishes to discuss further, the board may request it to be pulled and placed in the Discussion/Action Items. *M/S/C Kendra Bobsin/Lupe Rubalcava* 
  - A. Layoff Aversion Services/Rapid Response Report/Business Services Report: Received the report for February 2023. (Enclosed).
  - B. <u>Labor Market/Unemployment and Economic Summary</u>: The California Unemployment Report for February 2023 has been delayed.
  - C. <u>Information Notices & Directives</u>: Received most recent Workforce Services Directives <u>WSD22-08</u>. <u>WSD22-09</u>, Information Notices <u>WSIN22-25-WSIN22-30</u>. (Enclosed).

## D. Meeting Minutes:

- 1. <u>Executive Committee</u>: Received February 14, 2023, Ex Committee meeting minutes were approved as presented.
- 2. **Full WDB:** Received the January 10, 2023, full WDB meeting minutes are enclosed for board information.

## IV. REGULAR AGENDA/ACTION ITEMS:

- A. <u>Board Membership</u>: Any applications received will be reviewed for appointment to the board. The current vacancies are: (1) Private Sector Representatives: (1) Small Business and Public Sector Representatives: (1) Labor Organizations; (1) Department of Rehabilitation.
  - a. <u>**Term Expiration(s)**</u>: None at this moment. Richard Bianchi's membership renewal is going



COMMUNITY ACTION BOARD & WORKFORCE Development BOARD SERVING SAN BENITO COUNTY SINCE 1978 The County CSWD is an equal opportunity employer/program



before the Board of Supervisors (BOS) on March 28, 2023. Kendra Bobsin's term is due to expire in May and will be included on the April full WDB meeting agenda for reappointment.

- B. <u>Local Area Subsequent Designation and Local Board Certification</u>: An update was provided on the Local Area Subsequent Designation and Local Board Recertification. The application for board recertification is due on April 14, 2023.
- C. <u>Regional and Local Plan Update</u>: Staff reported on the regional and local workforce plans that are due on March 31, 2023. There will be a 30-day public comment period. Enclosed is the link to locate the local and regional plans (<u>https://sbcjobs.org/wdb-board-function-and-local-plan/</u>) request Board's *M/S/C Lupe Rubalcava/Kendra Bobsin*.
- D. <u>On the Job Training (OJT) Waiver:</u> Staff explained the OJT waiver for next fiscal year and enclosed a summary memo for board review and approval. After discussion the Ex Committee approved the OJT Waiver. *M/S/C Kendra Bobsin / Lizz Sánchez Turner.*
- E. <u>Performance Guidance:</u> The Ex-Committee reviewed the policy on the Performance Guidance and approved the policy for Workforce Innovation and Opportunity Act Performance Guidance per the enclosed summary memo. This policy is in accordance with Workforce Services Directive Performance Guidance WSDD22-01 dated July 18, 2022. *M/S/C Kendra Bobsin/Lupe Rubalcava*.
- F. <u>Regional Executive Committee Meeting</u>: For board information, the North Central Coast Region Executive Committee meeting is scheduled for Monday, March 20 from 10:30-12 p.m. Discussed were topics, if any, to add to the agenda. One item for discussion is: The Governor's Office of Business and Economic Development (GO-Biz) serves as the State of California's leader for job growth, economic development, and business assistance efforts. <u>https://business.ca.gov/about/go-biz-team/</u>
- G. <u>Request for Proposal for Youth Services:</u> Staff provided an update on the request for proposal for Youth Services to qualified contractors to solicit proposals to provide WIOA Youth Related Services. After review and discussion the Ex Committee approved the RFP to be released. *M/S/C Kendra Bobsin/Lupe Rubalcava*.
- H. Committee Updates: Receive updated Roster and Committee for FY 22/23 is enclosed.
  - 1. <u>Executive Committee</u>: Committee members decided to schedule a meeting to discuss next year's retreat and the strategic goals at 2pm just prior to the May 9, 2023 Ex Committee meeting.
  - 2. <u>Business Services Committee (BSC)</u>: An update was provided by staff and committee members shared on the meeting held on February 16, 2023 to discuss strategic goals. Goals will be shared at the next meeting.
  - 3. <u>Youth Committee</u>: The committee members met on February 14, 2023 to discuss seeking funding for a summer youth program. Nelson Leonor is researching Temporary Aid to Needy Families (TANF) funding which is what other counties use to support youth employment opportunities. Also discussed was possible CWA funding, CA Pathway Program and 1-12 Support Funding. Staff and Youth Committee members are also participating in the "Rock the Mock" employment event at the high school and the Youth Expo sponsored by the Hollister Downtown Association.
  - Membership Committee: Committee met on February 28<sup>th</sup> and discussed recruitment efforts. There is a need for Ag Representatives, As stated under Board Membership: (1) Private Sector Representatives: (1) Small Business and Public Sector Representatives: (1) Labor Organizations; (1) Department of Rehabilitation. Lizz Sánchez Turner and Richard Bianchi have some leads and are reaching out.
- V. <u>ADDITIONAL INFORMATION</u>: Thanked all of the staff for their hard work and endless support.
- VI. <u>ADJOURNMENT</u>: Full WDB meeting is scheduled for April 11, 2023 at 3 PM. Adjourned at 4:08 P.M. *M/S/C Kendra Bobsin/ Lupe Rubalcava*.



# San Benito County Workforce Development Board

Proud Partners of America\*sJobCenter of California\* **1111 San Felipe Road, Suite 107, Hollister, CA95023** Office: (831) 637-JOBS (5627) • <u>www.sbcjobs.org</u> • FAX (831) 637-0996

## SAN BENITO COUNTY WORKFORCE DEVELOPMENT BOARD (WDB) Full Board Meeting

## **MINUTES**

## Tuesday, April 11, 2023 at 3:00 P.M.

I. <u>Welcome, Introductions & Roll Call:</u> Roll was taken to determine excused absences for attendance requirements. Individuals who called in were excused by the chair.

Qu	Quorum Met: Yes 🛛 No 🗆 U=Unexcused										
	Representing the Pr	rivate S	ector (PR)		Representing	the P	ublic				
$\boxtimes$	Bianchi, Richard, Chair/	ex	Para, Karen, Secretary Lizz Turner (Alt)	ex	Bobsin, Kendra, <i>Treasurer</i> Nancy Barocio (Alt)	$\boxtimes$	Leonor, Nelson James Dion (Alt)				
ex	Frowein, Chuck, Vice Chair/ Joanne Kim (Alt)	$\boxtimes$	Sanchez-Turner, Lizz/Karen Para (Alt)	$\boxtimes$	Sweeney, Susan Annette Gutierrez (Alt)	$\boxtimes$	Reese, Scott Frank Austin (Alt)				
$\boxtimes$	Fernandez, Rosa Patricia Fernandez (Alt)	$\boxtimes$	Giancola, Shelley Susan Slater (Alt)	$\boxtimes$	Rosa, Omar Jennifer Dias (Alt)	$\boxtimes$	Rubalcava, Lupe Beverly Sunshine (Alt)				
$\boxtimes$	Comment Inner										
Sta	ff: Andi Anderson, Ruby	v Soto	, Sylvia Jacquez, Enri	que A	Arreola						
Gu	ests: B. Vivian Estrada, M	Nicoll	e Stone, Gabriella Rin	ncon,	Maria Alcantar, Kim C	)'Co	nnor				

## II. General Information:

- A. **<u>Public Comment Period</u>**: No public comment received.
- B. <u>Success Stories:</u> Staff introduced two individuals who had participated in the WEP program, Kathy Rincon and Maria Alcantar. Nelson Leonor thanked the guests for sharing their very personal stories.
  - 1. <u>Kathy Rincon</u>: I came into the AJCC after recently getting clean from drugs. The program placed me at the Homeless Shelter, and I was offered a position 3 months later and have now been working there for 1 year. very thankful for my counselor, Juanita, and all the help she provided me.
  - 2. <u>Maria Alcantar</u>: The reason I applied for WIOA was for personal reasons. I had good jobs in the past and dealt with my own struggles and wanted the program to challenge myself. I really appreciated my counselors, Juanita and Sandra, and their encouragement in pushing and guiding me through the process. I started as an Office Assistant at Community Services and Workforce Development (CSWD) and am now an Executive Secretary for HHSA.
- **III.** <u>CONSENT AGENDA</u>: Items as a whole may be voted on. For any item the board wishes to discuss further, the board may request it to be pulled and placed in the Discussion/Action Items.



ADA / Equal Opportunity Employer / Program Auxiliary Aids and Services are available upon request to individuals with disabilities. Some conditions may apply. For TTY access call: (831) 637-3265



## Motion/Second Concur (M/S/C) Susan Sweeney/Rosa Fernandez.

## A. Meeting Minutes:

- 1. **Full WDB**: Received the January 10, 2023, full WDB meeting minutes were enclosed for board review and approval. *Approved as presented*.
- 2. <u>Executive Committee</u>: Received February 14, 2023 and March 14, 2023, Draft Ex Committee meeting minutes board information. (Enclosed).
- 3. <u>Youth Committee</u>: Received July 12, 2022 and November 8, 2022, meeting minutes board information.
- B. <u>Fiscal Report</u>: The WIOA expenditure report through February, 2023 is <u>enclosed</u> for board information
- C. **<u>Program Update</u>**: Received the program report for April, 2023. (Enclosed).
- D. <u>Layoff Aversion Services/Rapid Response Report/Business Services Report:</u> Received the report for April, 2023. (Enclosed).
- E. <u>Labor Market/Unemployment and Economic Summary</u>: The Labor Force and Industry Employment Estimates scheduled for released, March 10, 2023 were be delayed due to technical issues and there is no estimated time of release.
- F. <u>Information Notices & Directives</u>: Received most recent Workforce Services Directives <u>WSD22-10</u>, Information Notices <u>WSIN22-31-WSIN22-35</u>. (Enclosed).
- G. <u>Regional and Local Plan Update</u>: Received the plans which were submitted to the state on March 31, 2023. To view the plan visit: <u>https://sbcjobs.org/wdb-board-function-and-local-plan/</u>

## IV. <u>REGULAR AGENDA/ACTION ITEMS</u>:

- A. <u>Board Membership</u>: Any applications received will be reviewed for appointment to the board. The current vacancies are: (1) Private Sector Representatives: (1) Small Business and Public Sector Representatives: (1) Labor Organizations; (1) Department of Rehabilitation.
  - <u>Term Expiration(s)</u>: Kendra Bobsin's term is due to expire on May 12, 2023. Request board approval for the reappointment of Kendra Bobsin for another 3-year term. After discussion the full WDB approved the reappointment of Kendra Bobsin and her application will be forwarded to the Board of Supervisors (BOS) for reappointment to the full WDB. *M/S/C Lizz Sánchez Turner/ Nelson Leonor*.
  - <u>Applications Received</u>: An application was received from Kim O'Connor for the vacancy of Private Sector. Kim stated that she worked in the school system for many years and now sells real estate. After discussion and review, the full WDB approved the application of Kim O'Connor and will forward her application to the BOS for appointment to the full WDB. *M/S/C Lizz Sánchez Turner/Lupe Rubalcava*.
  - 3. <u>Applications Received</u>: An application was received from Sorath Hangse, the Regional Director with the Department of Rehabilitation, a mandatory position for the Public Sector. After discussion and review the full WDB approved the application of Sorath Hangse and will forward his application to the BOS for appointment to the full WDB. *M/S/C Lizz Sánchez Turner/Lupe Rubalcava*
- B. <u>Local Area Subsequent Designation and Local Board Certification</u>: Requested the review and approval of the application for board re-certification due to the State on April 14, 2023 and authorized the WDB Chair to sign. A motion was made to approve the re-certification and

signature of the WDB Chair and to be forwarded to the BOS for ratification at their April 25, 2023 meeting. *M/S/C Susan Sweeney/Irene Guevara*.

- C. <u>On-the-Job (OJT) Training Waiver application</u>: The full WDB reviewed and approved the OJT application due to the State on April 14, 2023. OJT was explained by the staff. Question on where funds come from and staff shared how many hours are allowed *M/S/C Omar Rosa/Lizz Sánchez Turner*.
- D. <u>CWA WORKCON 2023</u>: Requested board approval for 1-2 staff/board members to attend the CWA WORKCON scheduled for May 31- June 2, 2023, at the Westin San Diego Gaslamp Quarter. Early Bird Rate of \$749 CWA Member price ends April 14, 2023. After discussion, the full WDB approved the request to send 1-2 staff to the CWA conference. *M/S/C Lupe Rubalcava/ Nelson Leonor*.
- E. <u>Regional Executive Committee Meeting:</u> Received an update from staff and board members on the North Central Coast Region Executive Committee meeting held on March 20 from 10:30-12 P.M. Nelson Leonor stated it was his first time attending and it was interesting to see what is happening within the region. Lizz Sánchez Turner stated that it a good practice to participate and to see how other agencies do things. It also helps to problem solve. Another discussion was held on how we can expand partnerships and funds within the region. Also discussed was incorporating regional and state organizations initiatives at the State and Federal level. Discuss was utilizing the Go-Biz Team: <u>https://business.ca.gov/about/go-biz-team/</u>, which is the Governor's Office of Business and Economic Development and serves as the State of California's leader for job growth, economic development, and business assistance efforts. Gavilan College also has funding available for the region. There is also the Prison to Employment (P2E) funding for up to 22 individuals who are in the justice system.
- F. <u>Request for Proposal (RFP) for Youth Services</u>: Received an update from staff on the request for proposal for Youth Services which was released on Tuesday, March 21, 2023. Staff stated that no one attended the Pre-Bidders Conference scheduled for March 29, 2023 at 9 A.M. Deadline for submitting proposals is April 17, 2023.
- G. <u>Committee Updates</u>: Received updated Roster and Committee for FY 22/23 was enclosed.
  - 4. <u>Executive Committee</u>: Members have scheduled a meeting for May 9, 2023 at 2 P.M. to discuss next year's retreat and the strategic goals.
  - 5. <u>Business Services Committee (BSC)</u>: The BSC held a meeting on February 16, 2023 and will provide an update at the next meeting.
  - 6. Youth Committee: The next meeting is scheduled for May 9, 2023 at 4 P.M.
  - 7. <u>Membership Committee:</u> Received an update on recent recruitment efforts and thanked Lizz Sánchez Turner for her recent recruits.

## V. ADDITIONAL INFORMATION:

- 1. <u>New Board Member Orientation</u>: Andi Anderson will be scheduling the orientation for new members and will inform members.
- 2. <u>WDB Meeting</u>: Staff stated their desire for these meetings to have value for the WDB and all board members are welcome to provide agenda items, input, and ideas on how to make the meetings more engaging.
- VI. <u>ADJOURNMENT</u>: to the next Executive Committee meeting is scheduled for May 9, 2023 at 3:00 P.M. *M/S/C Lupe Rubalcava/Nelson Leonor 3:53 P.M.*



# San Benito County Workforce Development Board



**1111 San Felipe Road, Suite 107, Hollister, CA95023** Office: (831) 637-JOBS (5627) • <u>www.sbcjobs.org</u> • FAX (831) 637-0996

## San Benito County Workforce Development Board (WDB)

**Youth Committee** 

Minutes

## 1161 San Felipe Road, Building B - Hollister, CA and via ZOOM

February 14, 2023 @ 4:00 P.M.

## Chair, Karen Para, called the meeting to order at 4:00 P.M.

I. <u>Welcome, Introductions & Roll Call: Roll will be taken to determine excused absences</u> for attendance requirements.

Quo	rum Met: Yes 🗆 No	0 🗆										
	Representing the Private Sector (PR)Representing the Public											
	Chuck Frowein -V	V-Ch	air	$\boxtimes$	Karen Para, (	Chair	r 🛛	Nelson Lee	onor,	Secretary		Judith Munter
$\boxtimes$	Omar Rosa			$\boxtimes$	Irene Guevar	a		Clair Griss	om/\	anessa Klauer	$\boxtimes$	Heidi Jumper
Staf	f:											
	Enrique Arreola	Ø	Syl	via J	acquez	$\boxtimes$	Ruby	Soto	Ø	Lizz Sánche	z Tur	mer
Gue	st: Nicolle Stone											

## II. GENERAL INFORMATION:

- A. <u>Public Comment Period</u>: Select the "Participants Tab" and click "Raise Hand" icon, the zoom facilitator will unmute you when your turn arrives. Guests may introduce themselves and request to comment on any non-agenda items. Time is limited to three (3) minutes per guest unless the board determines that more time is needed.
- B. <u>Youth RFP Emergency</u>: Motion to approve the emergency addition of the Youth RFP discussion to the agenda. *M/S/C Nelson Leonor/Omar Rosa.*

## III. REGULAR AGENDA:

- A. <u>Meeting Minutes</u>: Received Youth Committee meeting minutes for November 8, 2022 for review and approval. *M/S/C Nelson Leonor/Omar Rosa*.
- B. <u>Youth Request for Proposal (RFP)</u>: Requested for the Youth Committee Workforce Development board to approve the release of the Youth RFP for youth work related services. A summary memo was provided to board members for their information. Local boards are required to select a local operator for youth services. After discussion the Youth Committee approved the release of the Youth RFP March 10, 2023 with a deadline for submission on April 7, 2023 at 3:00 P.M. the award can be from \$80,000 to \$100,000 for work experience, individual training account and on



ADA / Equal Opportunity Employer / Program Auxiliary Aids and Services are available upon request to individuals with disabilities. Some conditions may apply. For TTY access call: (831) 637-3265



the job training programs and supportive services. The Executive Committee has approved this RFP. *M/S/C Omar Rosa/Nelson Leonor.* 

- C. <u>Summer Youth Employment Program</u>: Board members have been pushing to have Summer Youth Employment Programs. CSWD doesn't have the staff capacity to review all of the funding opportunities and would like the committee members to research available funding resources, review the opportunities and provide input/direction to staff on pursuing funding. Members suggested one person research each funding source and report back at the next meeting and provide direction. Some other communities solicit funding from businesses and corporations to support summer youth programs.
  - 1. <u>Temporary Assistance for Needy Families (TANF) funds</u>: <u>Supporting Summer Youth</u> <u>Employment Programs | Youth.gov</u> Information <u>enclosed</u> Staff has attended workshops for TANF and there are other local areas that use TANF to fund summer youth programs and there is co-enrollment with WIOA. Will need to investigate further. Nelson Leonor will research further.
  - <u>K12 Strong Workforce</u>: <u>K12SWP</u> Informational brochure <u>enclosed</u>. Heidi Jumper to review and report back.
  - 3. <u>California Golden State Pathways Program</u>: <u>Golden State Pathways</u> information <u>enclosed</u>. Omar Rosa will review and report back.
  - 4. **Youth Build**: Home Page YouthBuild Irene Guevara will review and report back.
  - 5. **Dollar Wise**: DollarWise: Mayors for Economic Mobility United States Conference of Mayors (usmayors.org). Karen will review and report back.
- D. <u>Youth Strategic Goals</u>: Reviewed the <u>enclosed</u> Youth Strategic Goals. Staff and members reported on funding opportunities available and continued discussion on fund development for a Summer Youth Employment Program as stated above. Another funding source discussed was the Community Action Board's Community Services Block Grant (CSBG) which was used last season and the extremely lowincome guidelines for CSBG which made it difficult to enroll youth. Board members stated that they wouldn't recommend pursuing this funding again due to amount of work involved it isn't worth the staff's time and effort.

## IV. <u>OTHER</u>:

- A. <u>Services to San Andreas High School Students</u>: Staff provided an update on services provided to San Andreas HS and the partnership to provide workshops for students. The first workshop was held January 25, 2023 on what is the America's Job Center. Workshops will include resume writing, job interview skills, 5-minute pitch, etc., and ending with youth attending the Rock the Mock at the high school.
- B. <u>Rock the Mock:</u> 4<sup>th</sup> Annual Rock the Mock with San Benito High School (SBHS) will take place March 21, 2023, from 10:30 am-12:30 pm. They are seeking professionals and community members to interview and provide feedback to our students in a mock interview setting.

- C. <u>Youth Expo 2023</u>: Hollister Downtown Association is hosting Youth Expo on March 4, 2023, Staff will be attending to promote services. Discussed reaching out to the lesser-known youth services, i.e. Music lessons, equestrian.
- V. <u>ADJOURNMENT:</u> to the next meeting is scheduled for: May 9, 2023. The meeting adjourned at 4:56 P.M. *M/S/C Irene Guevara/Heidi Jumper.*



# San Benito County Workforce Development Board

Proud Partners of America\*sJobCenter of California\* **1111 San Felipe Road, Suite 107, Hollister, CA95023** Office: (831) 637-JOBS (5627) • <u>www.sbcjobs.org</u> • FAX (831) 637-0996

## WDB Business Services Committee Meeting Minutes

**Meeting Date:** Thursday 2/16/2023 @ 3:30pm (this was a Hybrid Meeting)

Attendees:Karen Para (Via Zoom)<br/>Omar Rosa (Via Zoom)<br/>Nick Winkler (Via Zoom)<br/>Irene Guevara (In person)<br/>Lizz Sanchez Turner (In person)

- Staff Attendees: Enrique Arreola-Deputy Director, Ruby Soto- E&T Supervisor
- Public Comments: No Public present

Roll Call & Introductions:All members were present.Roundtable intros & Business Bios.

## **Discussion:**

- Reviewed State of CA Workforce Development Board mandate & website; (supplied printed materials).
- Reviewed WDB Bylaws (specifically in reference to Committees (supplied printed materials)
- Reviewed State of CA EDD Directive re: High Performance Boards (supplied printed materials)
- Discussed Business Sectors for SBC and our region (supplied printed materials)
- Reviewed San Benito County Comprehensive Economic Development Strategy (CEDS) report (supplied printed materials)
- Reviewed WDB Strategic Planning Document (last revised date 3/15/2022) Discussed that we will be working on this document on our next meeting. (supplied printed materials)



ADA / Equal Opportunity Employer / Program Auxiliary Aids and Services are available upon request to individuals with disabilities. *Some conditions may apply*. For TTY access call: (831) 637-3265





1111 San Felipe Road, Suite 107, Hollister, CA95023 Office: (831) 637-JOBS (5627) • (831) 637-9293 • FAX (831) 637-0996

May 9, 2023

- To: Workforce Development Board
- From: Lizz Sánchez Turner- Business Services Specialist/Rapid Response Coordinator
- Business Services, Layoff Aversion and Rapid Response Activities for April 2023 Re:

At the direction of the Workforce Development Board the following are the activities for April 2023:

## 1) **Business Services Engagement:**

- **Business Recruitments:** 
  - George Chiala Farms
  - San Benito Foods- (Recruiting Event & Marketing Assistance)
  - San Benito County Office of Education—Multiple New Positions Available (Reposting all)
  - Wizard's Café- Corbin (2 positions)
  - San Benito County—Ongoing/Multiple Positions Available- (New Post & Reposts)
  - Summit Interconnect- (Current Job Postings & Upcoming Business Assessment)
  - The Smoke Point- (Marketing assistance/Job Postings Several Positions)
  - Elovo Learning- (Onsite Hiring Event-Recruitment Marketing)
  - LDA HELP, INC- (Recruitment & Marketing Assistance)
- Meetings & Training:
  - San Benito County Economic Development Advisory Committee- Monthly
  - San Benito County Business Council- Monthly
  - Business Services Team Meeting -Monthly
  - WDB Business Services Committee- every 2 mos
  - Business Advocacy Committee Meeting- Monthly
  - Rapid Response Business Engagement Focus Group-
  - Regional Rapid Response Roundtable-
  - Southern CA Rapid Response Roundtable
  - Economic Vitality Meeting- Monthly
  - Workforce GPS Various Training Topics
  - EconoVue Training Series-Improving Business Outreach
  - Hollister Downtown Association (HDA)- Monthly
  - EDD/Caljobs Training: CRM & Marketing Plans & Training (Various Topics)
  - Central Coast Business Engagement Roundtable
  - HHSA Website Champions- Monthly



## Area Profile for San Benito County, CA

## Area Labor Force, Employment and Unemployment Data Table

The table below shows the monthly not seasonally adjusted Labor Force, Employment and Unemployment data for San Benito County, CA in September 2022.

Area	Civilian Labor Force	Number Employed	Number Unemployed	Unemployment Rate
San Benito County	33,300	31,100	2,200	6.7%
California	19,498,300	18,560,500	937,800	4.8%

Source: Labor Market Statistics, Local Area Unemployment Statistics Program

Downloaded: 5/5/ 3:04 PM

## 2) Job Search Assistance & WIOA Workshops

- WIOA Orientations are being held virtually and in-person until the end of the year every Wednesdays and Fridays.
- AJCC continues to serve clients and provide access to computers so they can log in to their EDD and Cal JOBS accounts.
- The AJCC is currently providing Resume writing assistance to all clients that come to our office.
- Monthly Calendars released at the start of the month to display AJCC orientations and workshops.
- Social Media Post 2 or more times a week to promote workshops on Instagram and Facebook.
- Instagram Reels have been created to explain and promote the WIOA Training Programs.

## 3) Job Fairs/Hiring Events:

- *i.* Individual in-house Employer Specific Events:
  - 1. Upcoming in May:
    - a. Tesla
    - b. San Benito Foods
    - c. Elovo Learning
- ii. Countywide Job & Resource Fair: Coming in September
- 4) Success Stories:
  - Continuously cultivating new relationships from the contacts made during In-person Business Centric meetings throughout the City and County. New Business

## 5) Rapid Response/WARN Events:

• George Chiala Farms-30 Employee Layoff due to Crop Damage from storms (No Formal WARN filed due to under 50 employees) but we assisted with Rapid Response Services.

## 6) Social Media Insight:

## **Page Overview**

Followers: Facebook **2,079** Instagram **368** Last 28 days Facebook Page Visits: **1,021 up 55.6%** Instagram Page visits: **57 up 32.6%** Facebook Post Reach **10,328 up 55.8%** Post Engagement **1,532 down 18.5%** New followers 9 Instagram Reach 391 Followers 429 **up 11.1%** 

(Impressions: The number of times your post was on screen. Reach: The number of people who saw any of your posts at least once. Reach is different from impressions, which may include multiple views of your posts by the same people. Post Engagement: The number of reactions, comments, shares and clicks on your posts.)

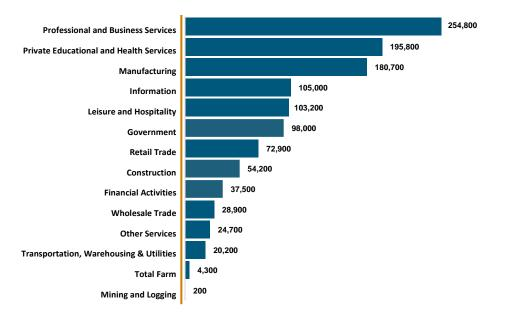


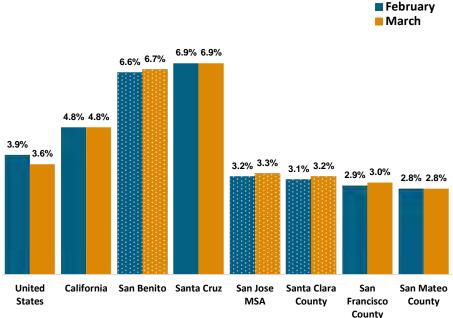
## San Jose-Sunnyvale-Santa Clara MSA



Economic Summary 2023-1st Edition

## March Industry Sectors Ranked by Employment Size<sup>1</sup>





**Unemployment Rate (%)**<sup>2</sup>

## Online Job Advertisements – March 2023 Help Wanted OnLine<sup>3</sup>

## **Top 10 Employers**

#### **Top 10 Occupations**

Stanford University – 1,309	Software Developers, Applications – 3,384	San
Apple – 798	Computer Occupations, All Other – 2,280	San
Google – 656	Managers, All Other – 1,813	Sur
Kaiser Permanente – 400	Registered Nurses – 1,466	Pale
Nvidia – 399	Retail Salespersons – 1,384	Мо
Sutter Health – 381	Sales Reps., Wholesale and Mfg., excl. Tech and Sci Products – 1,323	Cup
Lucile Packard Hospital – 354	Marketing Managers –1,085	Mil
Cisco – 326	First-Line Supervisors of Retail Sales Workers – 1,073	Car
Advanced Micro Devices, Inc. – 320	Customer Service Representatives – 786	Sta
Starbucks Coffee Company – 302	Medical and Health Services Managers – 761	Gilr

## **Top 10 Cities**

San Jose – 21,075 Santa Clara – 7,735 Sunnyvale – 5,456 Palo Alto – 5,047 Mountain View – 4,098 Cupertino – 2,058 Milpitas – 2,027 Campbell – 1,162 Stanford – 1,075 Gilroy – 1,034

Sources: <sup>1</sup>Current Employment Statistics (March 2023), <sup>2</sup>Local Area Unemployment Statistics (March 2023), <sup>3</sup> Conference Board; Help Wanted Online (March 2023)

#### REPORT 400 C Monthly Labor Force Data for Counties March 2023 - Preliminary

Data Not Seasonally Adjusted

COUNTY	RANK BY RATE	LABOR FORCE	EMPLOYMENT	UNEMPLOYMENT	RATE
STATE TOTAL		19,498,300	18,560,500	937,800	4.8%
ALAMEDA	11	832,900	801,500	31,400	3.8%
ALPINE	27	620	590	30	5.3%
AMADOR	31	14,580	13,740	840	5.8%
BUTTE	30	94,100	88,800	5,300	5.7%
CALAVERAS	21	22,510	21,470	1,040	4.6%
COLUSA	58	10,700	8,650	2,050	19.2%
CONTRA COSTA	14	555,900	533,900	22,100	4.0%
DEL NORTE	32	9,390	8,830	550	5.9%
EL DORADO	16	94,700	90,900	3,900	4.1%
FRESNO	47	467,000	427,000	40,100	8.6%
GLENN	43	13,040	12,120	920	7.1%
HUMBOLDT	23	60,500	57,600	2,800	4.7%
IMPERIAL	57	71,400	60,300	11,100	15.6%
INYO	12	8,380	8,060	320	3.9%
KERN	50	392,300	354,700	37,600	9.6%
KINGS	53	58,500	52,800	5,700	9.7%
LAKE	35	29,000	27,170	1,830	6.3%
LASSEN	34	8,990	8,430	560	6.2%
LOS ANGELES	25	5,034,100	4,783,000	251,100	5.0%
MADERA	48	65,700	60,000	5,700	8.7%
MARIN	3	132,000	127,900	4,100	3.1%
MARIPOSA	38	7,330	6,830	490	6.7%
MENDOCINO	27	37,620	35,620	1,990	5.3%
MERCED	54	118,100	104,800	13,200	11.2%
MODOC	49	3,190	2,900	290	9.0%
MONO	12	8,900	8,550	350	3.9%
MONTEREY	50	225,300	203,600	21,700	9.6%
NAPA	7	72,200	69,600	2,600	3.6%
NEVADA	17	48,760	46,730	2,040	4.2%
ORANGE	5	1,609,900	1,555,400	54,500	3.4%
PLACER	9	196,600	189,300	7,300	3.7%
PLUMAS	54	7,220	6,410	810	11.2%
RIVERSIDE	21	1,158,900	1,106,000	53,000	4.6%
SACRAMENTO	18	738,800	705,300	33,500	4.5%
SAN BENITO	38	33,300	31,100	2,200	6.7%
SAN BERNARDINO	18	1,014,700	968,900	45,800	4.5%
SAN DIEGO	9	1,620,200	1,560,800	59,400	3.7%
SAN FRANCISCO	2	581,300	564,100	17,200	3.0%
SAN JOAQUIN	37 5	351,200	327,900	23,300	6.6%
SAN LUIS OBISPO	5 1	140,700 459,900	<u>135,900</u> 447,100	4,800	3.4% 2.8%
SAN MATEO SANTA BARBARA	18	439,900 226,000			4.5%
SANTA DARBARA	4	1,059,800	215,800 1,026,200	10,200 33,500	4.5%
SANTA CLARA SANTA CRUZ	4	135,600	126,200	9,400	5.2% 6.9%
SHASTA	32	74,500	70,100	9,400 4,400	5.9%
SIERRA	36	1,290	1,210	4,400	6.5%
SISKIYOU	46	16,690	15,380	1,320	7.9%
SOLANO	24	203,800	194,000	9,800	4.8%
SONOMA	7	203,000	242,700	9,000	3.6%
STANISLAUS	41	245,800	242,700	17,000	6.9%
SUTTER	50	47,500	43,000	4,500	9.6%
TEHAMA	38	25,880	24,150	1,730	6.7%
TRINITY	44	4,470	4,150	320	7.2%
TULARE	56	212,400	188,400	23,900	11.3%
TUOLUMNE	29	20,040	18,920	1,120	5.6%
VENTURA	14	418,900	402,000	16,900	4.0%
YOLO	26	110,900	105,200	5,700	5.1%
YUBA	45	32,600	30,100	2,500	7.7%
	10	02,000	00,100	2,500	1.170

Notes

1) Data may not add due to rounding. The unemployment rate is calculated using unrounded data.

2) Labor force data for all geographic areas now reflect the March 2022 benchmark and Census Vintage 2021 population controls at the state level.

April 21, 2023 Employment Development Department Labor Market Information Division (916) 262-2162

Data Not Seasonally Adjusted

## San Jose Sunnyvale Santa Clara MSA

(San Benito and Santa Clara Counties) Industry Employment & Labor Force March 2022 Benchmark

Civilian Labor Force (1)         Creation         Revised         Prelim         Month         Verain           Civilian Employment         1.036,800         1.048,400         1.086,400         1.048,400         1.057,300         0.7%         2.0%           Civilian Unemployment Rate         2.9%         3.1%         3.2%         3.8%         3.8%           Cu Us. Unemployment Rate         2.9%         3.1%         3.9%         3.8%         3.6%           U.S. Unemployment Rate         4.5%         3.8%         3.9%         3.8%         3.6%           Total Wage and Salary (2)         1,142,700         1,188,600         1,177,000         1,176,100         0.5%         3.3%           Total Nage And Salary (2)         1,142,700         1,148,800         1,070,00         1,778,100         0.4%         3.5           Total Nage And Construction         52.200         2.48,00         55.600         54.400         -2.2%         3.6           Goods Producing         207         0.00         2.00         2.00         2.00         2.00         2.00         0.00         2.2%         3.6         1.83.00         1.83.00         1.83.00         1.83.00         1.83.00         1.83.00         1.83.00         1.83.00         1.83.00 <th>Data Not Seasonally Adjusted</th> <th>Mar 22</th> <th>lon 22</th> <th>Eab 22</th> <th>Mar 22</th> <th>Dereent</th> <th>Change</th>	Data Not Seasonally Adjusted	Mar 22	lon 22	Eab 22	Mar 22	Dereent	Change
Civilan Labor Force (1)         1.067,600         1.076,400         1.085,400         1.085,400         1.085,300         0.7%         2.4%           Civilan Unemployment Rate         2.9%         3.1%         3.2%         3.3%         1.5%         0.5		Mar 22	Jan 23	Feb 23	Mar 23		-
Civilian Employment         1.036,600         1.043,500         1.056,200         1.057,300         0.7%         2.0%           Civilian Unemployment Rate         2.9%         3.1%         3.2%         3.3%         3.2%         3.9%         1.6%         1.6%           CA Unemployment Rate         2.9%         3.9% <t< td=""><td>Civilian Labor Force (1)</td><td>1 067 600</td><td>1 076 400</td><td></td><td></td><td></td><td></td></t<>	Civilian Labor Force (1)	1 067 600	1 076 400				
Civilian Unemployment Rate         31,000         33,000         35,200         35,800         1,7%         15,55           Civilian Unemployment Rate)         4,5%         4,6%         4,8%         4,8%         4,8%         4,8%           (U.S. Unemployment Rate)         3,8%         3,9%         4,8%         4,4%         4,4%         1,110,4000         1,180,400         1,73,100         0,4%         3,5%         3,6%							
Civilan Unemployment Rate         2.9%         3.1%         3.2%         3.3%           CA Unemployment Rate)         4.5%         4.6%         4.8%           (U.S. Unemployment Rate)         3.8%         3.9%         3.9%         3.9%           Total Wage and Salary (2)         1,142,700         1,168,600         1,174,400         1,166,00         6.5%         3.3%           Total Nonfarm         1,138,200         1,164,400         1,170,100         0.5%         3.3%           Total Nonfarm         1,138,200         1,164,400         1,177,100         0.5%         3.4%           Govids Producing         227,400         235,100         0.5%         3.4%           Mining and Construction         52,300         54,600         55,400         2.2%         3.6%           Specially Trade Contractors         37,600         38,400         1.9%         5.6%         3.4%         1.9%           Building Equipment Contractors         178,000         19,100         19,200         19,000         19,300         0.4%         5.3%           Computer Am Industruing         56,300         60,100         60,300         0.9%         7.3%           Durable Goods         10,100         19,300         19,300         19,							
(CA. Unemployment Rate)         4.5%         4.6%         4.8%         4.8%           (U.S. Unemployment Rate)         3.8%         3.9%         3.9%         3.6%           Total Wage and Salary (2)         1,142,700         1,158,500         1,174,900         1,160,400         0.5%         3.3%           Total Mage and Salary (2)         1,143,800         1,073,800         1,776,100         0.5%         3.3%           Total Mage and Salary (2)         1,041,900         1,088,200         1,073,800         1,078,100         0.4%         3.5%           Goods Producing         227,400         235,700         236,200         220,00         0.0%						1.7 70	15.5%
LU.S. Unemployment Rate)         3.8%         3.9%         3.9%         3.6%           Total Vage and Salary (2)         1,142,700         1,168,500         1,174,900         1,164,000         0.5%         3.3%           Total Farm         1,132,200         1,164,800         1,707,00         1,761,00         0.5%         3.3%           Goods Producing         227,400         235,700         236,200         235,100         0.4%         3.5%           Goods Producing         227,400         235,700         236,200         2200         200							
Otal Wage and Salary (2)         1.142.700         1.168.500         1.174.900         1.180.400         0.5%         3.37           Total Nonfarm         1.138.200         1.148.800         1.170.700         1.176.100         0.5%         3.37           Total Nintarm         1.138.200         1.140.800         1.170.700         1.176.100         0.5%         3.37           Goods Producing         227.400         235.700         236.200         236.100         -0.5%         3.47           Mining, Logging, and Construction         52.200         54.000         54.200         -2.2%         3.66           Construction         52.300         54.600         55.400         54.200         -2.2%         3.66           Maufacturing         12.000         110.001         19.000         1.0%         5.66         Manufacturing         3.300         -1.8%         3.300         -1.8%         3.300         -1.8%         3.300         -1.8%         3.30         -1.8%         3.560         5.400         5.5.000         10.000         11.0%         5.5.55         -2.2%         5.5.55         -2.2%         5.5.55         -2.00         62.100         62.000         -2.2%         7.5.55         -2.5.55         -3.500         5.5.00 <t< td=""><td></td><td></td><td></td><td></td><td></td><td></td><td></td></t<>							
Total Nonfarm         4.500         3.700         4.200         4.300         2.4%           Total Nonfarm         1.138.200         1.164.800         1.177.6100         0.5%         3.35           Goods Producing         1.041.900         1.078.800         1.077.800         1.078.100         0.4%         3.55           Goods Producing         227.400         225.700         2.60.200         220.0         0.0%         0.0%           Construction         52.300         54.800         55.600         54.400         2.2%         3.6%           Specialty Trade Contractors         37.600         38.400         39.000         18.300         11.9%         5.6%           Manufacturing         174.900         180.600         180.700         0.1%         3.3%           Durable Goods         164.200         170.000         10.70.600         0.1%         3.5%           Computer and Electronic Product Manufacturing         5.300         62.200         62.100         62.000         -2.7%         7.3%           Semiconductor and Other Electronic Compor         3.700         40.900         40.900         4.900         2.9300         0.3%         3.500         0.3%         0.3%         3.500         3.5%         0.5%	(0.5. Unemployment Rate)	3.8%	3.9%	3.9%	3.0%		
Total Nonfarm         4.500         3.700         4.200         4.300         2.4%           Total Nonfarm         1.138.200         1.164.800         1.177.6100         0.5%         3.35           Goods Producing         1.041.900         1.078.800         1.077.800         1.078.100         0.4%         3.55           Goods Producing         227.400         225.700         2.60.200         220.0         0.0%         0.0%           Construction         52.300         54.800         55.600         54.400         2.2%         3.6%           Specialty Trade Contractors         37.600         38.400         39.000         18.300         11.9%         5.6%           Manufacturing         174.900         180.600         180.700         0.1%         3.3%           Durable Goods         164.200         170.000         10.70.600         0.1%         3.5%           Computer and Electronic Product Manufacturing         5.300         62.200         62.100         62.000         -2.7%         7.3%           Semiconductor and Other Electronic Compor         3.700         40.900         40.900         4.900         2.9300         0.3%         3.500         0.3%         0.3%         3.500         3.5%         0.5%	Total Wage and Salary (2)	1 1/2 700	1 168 500	1 17/ 000	1 180 /00	0.5%	3 3%
Total Nonfarm         1,138,200         1,164,800         1,073,800         1,078,100         0.8%         3.35           Total Private         1,041,900         1,068,200         1,073,800         1,078,100         0.4%         3.55           Goods Producing         227,400         225,700         226,200         235,100         -0.5%         3.43           Mining and Logging         200         200         200         200         0.0%         0.0%           Specially Trade Contractors         37,600         38,400         39,000         38,300         -1.8%         1.9%           Building Equipment Contractors         18,000         19,100         19,000         -1.8%         3.5%           Machinery Manufacturing         10,100         10,900         10,800         0.1%         3.9%           Computer and Electronic Product Manufacturin         124,500         131,700         131,400         -0.1%         3.5%           Semiconductor and Other Electronic Compor         39,700         40,900         40,900         41,000         0.2%         3.3%           Semiconductor and Related Device Manufz         28,400         29,300         0.0%         3.29         3.500         3.500         3.500         3.500         3.500	<b>u</b>						
Total Private         1,041.900         1,068,200         1,073.800         1,073.800         0,078.100         0.4%         35.5           Gods Producing         227.400         235.700         226.200         235.100         -2.2%         3.65           Mining, Logging, and Construction         52,300         54.600         55.400         54.200         -2.2%         3.65           Specialty Trade Contractors         18,000         19,100         19,200         19,000         -1.0%         5.56           Manufacturing         174.900         180,900         180,800         10,900         0.1%         3.99           Durable Goods         164,200         170,900         170,600         170,600         0.1%         3.99           Computer & Peripheral Equipment Manufacturing         57,300         60,100         62,000         62,000         62,000         62,000         62,000         0.9%         3.350         0.0%         3.29           Semiconductor and Other Electronic Compor         53,300         60,100         6,300         -1.0%         5.55         55.00         5.500         5.500         5.500         5.500         5.500         5.500         5.500         5.500         5.500         5.500         5.500         5.500							
Goods Producing         227,400         235,700         236,200         228,100         -0.5%         3.44           Mining, Logging, and Construction         52,500         54,800         55,600         54,400         -2.2%         3.65           Speciality Trade Contractors         37,600         38,400         39,000         38,300         -1.8%         1.9%           Building Equipment Contractors         174,900         180,000         180,000         180,000         1.8%         3.33           Durable Goods         164,200         170,900         170,600         0.1%         3.33           Computer a Electronic Product Manufacturing         57,800         62,200         62,000         -0.2%         7.35           Computer a Peripheral Equipment Manufacturing         55,300         60,100         60,100         69,000         -3.3%         8.33           Semiconductor and Related Device Manufa         28,400         29,300         0.0%         3.25         3.500         3.500         3.500         3.500         3.500         3.500         3.500         3.500         3.500         3.500         3.500         3.500         3.500         3.500         3.500         3.50         3.500         3.500         3.50         3.500         3.							
Mining, Logging, and Construction         52.500         54.800         52.400         -2.2%         3.67           Mining and Logging         200         200         200         -2.2%         3.67           Specialty Trade Contractors         37.600         38.400         39.000         1.8%         1.9           Building Equipment Contractors         18.000         180.600         180.700         1.7%         3.67           Durable Goods         164.200         170.500         170.500         170.600         0.1%         3.37           Durable Goods         164.200         131.700         131.400         -0.1%         5.55           Computer A peripheral Equipment Manufacturing         57.300         60.100         60.100         62.200         62.100         62.000         -2.2%         3.35           Semiconductor and Related Device Manufa         28.400         29.300         29.300         0.9%         7.83           Semiconductor and Related Device Manufa         5.500         5.500         5.500         0.0%         3.25           Navigational, Measuring, Electronic Comportation Equipment Manufacturing         5.200         5.500         5.500         0.0%         3.25           Semiconductor and Related Device Manufa         5.200							
Mining and Logging         200         200         200         200         0.0%           Construction         52.300         54.600         55.400         54.200         -2.2%         366           Specialty Trade Contractors         37.600         38.400         39.000         33.300         -1.8%         1.9%           Building Equipment Contractors         18.000         19.100         19.200         0.1%         5.5%           Mauriacturing         174.900         180.900         180.600         180.700         0.1%         3.3%           Durable Goods         164.200         170.900         170.600         0.1%         5.5%           Computer and Electronic Product Manufacturing         124.500         131,700         131,400         -0.1%         5.5%           Computer A Peripheral Equipment Manufacturing         55.300         60.100         69.900         -0.3%         3.33           Semiconductor and Chter Electronic Compor         3.700         40.900         40.900         0.9%         3.29           Navigational, Measuring, Electromedical, and         19.600         21.700         21.600         0.0%         3.28           Nondurable Goods         19.700         10.200         1.6%         3.200         3.55							
Construction         52.300         54.600         55.400         54.200         -2.2%         36           Specialty Trade Contractors         37,600         38.400         39,000         19.000         -1.0%         56           Manufacturing         174,900         180,000         170,500         170,500         0.1%         33           Durable Goods         164.200         170,500         170,500         0.1%         33           Computer A Peripheral Equipment Manufacturing         124,500         131,700         131,600         0.9%         7.9%           Computer A Peripheral Equipment Manufacturing         35,300         60,100         60,100         62,200         62,000         -0.2%         3.3%           Semiconductor and Related Device Manufacturing         34,000         3,500         3,500         3,500         0.0%         3.2%           Navigational, Measuing, Electronic Compor         39,700         29,300         29,300         29,300         29,300         0.0%         3.2%           Navigational, Measuing, Electronic Compor         5,500         5,500         0.0%         3.2%           Navigational, Measuing, Electronic Compor         19,600         21,700         21,600         0.10%         3.2%							
Specialty Trade Contractors         37,600         38,400         19,200         18,300         -1.8%         1.9%           Building Equipment Contractors         18,000         19,100         19,200         -1.0%         5.68           Manufacturing         174,900         180,000         180,000         19,000         -0.1%         3.33           Durable Goods         164,200         170,500         170,500         0.1%         3.33           Computer and Electronic Product Manufacturing         124,500         131,700         131,500         -0.2%         7.33           Semiconductor and Other Electronic Comport         37,700         40,900         40,900         40,900         -0.3%         3.33           Semiconductor and Related Device Manufa         28,400         29,300         29,300         0.0%         3.2%           Navigational, Measuing, Electronic Comport         37,00         6,400         6,400         6,000         -1.6%         1.8%           Nondurable Goods         10,700         10,000         10,100         0.0%         3.2%           Ravigational, Measuing, Electronice Comport         39,00         5,500         5,500         0.0%         3.8%           Nondurable Goods         10,700         10,000         <							
Building Equipment Contractors         18,000         19,100         19,000         10,000<							
Manufacturing         174,900         180,900         180,600         180,700         0.1%         3.33           Durable Goods         164,200         170,900         170,600         0.1%         3.39           Machinery Manufacturing         10,100         10,900         0.9%         7.93           Computer and Electronic Product Manufacturing         55,300         60,100         62,100         62,000         -0.2%         7.33           Electronic Computer Manufacturing         55,300         60,100         60,900         40,900 <td></td> <td></td> <td></td> <td></td> <td></td> <td></td> <td></td>							
Durable Goods         164,200         170,900         170,600         0.1%         3.99           Machinery Manufacturing         10,100         10,900         10,800         10,900         0.9%         7.99           Computer A Peripheral Equipment Manufacturing         75,800         62,200         62,100         62,000         -0.2%         7.39           Electronic Computer Manufacturing         55,300         60,100         65,900         -0.3%         8.33           Semiconductor and Related Device Manufacturing         3,400         3,500         3,500         0.0%         3.29           Navigational, Measuring, Electromedical, and         19,600         21,700         21,600         21,600         0.0%         3.25           Nondurable Goods         10,700         10,000         10,010         10,000         10,7%         3.35           Private Service Providing         910,800         929,100         934,500         941,000         0.7%         3.55           Trade, Transportation, and Utilities         120,100         123,700         12,900         124,900         1.6%         1.6%           Wholesaler Trade         Cansportation, and Utilities         120,100         123,700         124,000         0.5%         3.5%	• • • •						
Machinery Manufacturing         10.100         10.900         10.800         10.900         0.9%         7.99           Computer and Electronic Product Manufacturing         124,500         131,700         131,500         131,400         -0.1%         5.530           Computer & Peripheral Equipment Manufacturing         55,300         60,100         69,900         -0.2%         3.33           Semiconductor and Other Electronic Compor         39,700         40,900         40,900         40,900         29,300         29,300         0.0%         3.29           Semiconductor and Related Device Manufa         28,400         29,300         29,300         21,600         0.0%         3.62           Transportation Equipment Manufacturing         6,200         6,400         6,400         6,300         -1.6%         1.66           Aerospace Product and Parts Manufacturing         5,300         5,500         5,500         5,500         0.0%         3.55           Service-Providing         910,800         929,100         334,500         941,000         0.7%         3.35           Trade, Transportation, and Utilities         120,100         123,700         121,900         122,000         0.1%         1.6%           Wholesale Trade         28,700         29,500	5						
Computer and Electronic Product Manufacturin         124,500         131,700         131,500         131,400         -0.1%         555           Computer & Peripheral Equipment Manufacturing         57,800         62,200         62,100         62,000         -0.2%         7.33           Semiconductor and Other Electronic Compor         39,700         40,9							
Computer & Peripheral Equipment Manufacturing         57,800         62,200         62,100         62,000         -0.2%         7.3%           Electronic Computer Manufacturing         55,300         60,100         60,100         69,900         -0.3%         8.3%           Semiconductor and Other Electronic Compor         39,700         40,900							
Electronic Computer Manufacturing         55.300         60,100         59,900         -0.3%         8.33           Semiconductor and Other Electronic Compor Bare Printed Circuit Board Manufacturing         3,400         3,500         3,500         0.2%         3.37           Navigational, Measuring, Electromedical, and Transportation Equipment Manufacturing         6,200         6,400         6,300         -1.6%         1.62           Nondurable Goods         10,700         10,000         10,100         10,100         0.0%         3.36           Service-Providing         910,800         929,100         934,500         941,000         0.7%         3.36           Private Service Providing         910,800         929,100         934,500         941,000         0.7%         3.37           Private Service Providing         910,800         929,100         934,500         941,000         0.7%         3.37           Private Service Providing         910,800         929,500         28,800         28,900         0.3%         0.77           Merchant Wholesalers, Durable Goods         20,800         21,900         21,400         0.5%         2.97           Retail Trade         72,800         73,700         72,900         0.0%         4.99         1.65      F	•						
Semiconductor and Other Electronic Compor Bare Printed Circuit Board Manufacturing         39,700         40,900         40,900         41,000         0.2%         3.33           Semiconductor and Related Device Manufacturing         3,400         29,300         29,300         29,300         29,300         29,300         29,300         29,300         29,300         21,600         0.0%         3.27           Navigational, Measuring, Electromedical, and Aerospace Product and Parts Manufacturing         6,200         6,400         6,400         6,300         -1.6%         1.6           Nondurable Goods         10,700         10,000         10,100         0.0%         -5.65           Service-Providing         910,800         929,100         934,500         941,000         0.7%         3.37           Private Service Providing         814,500         832,500         837,600         843,000         0.6%         0.7%         3.37           Wholesale Trade         28,700         29,500         22,800         0.3%         0.7%         3.57           Building Material and Garden Equipment and \$         6,100         5,800         2,100         91,800         11%         5,300         5,100         0.0%         -1.9%           Food and Beverage Retailers         17,100 <t< td=""><td></td><td></td><td></td><td></td><td></td><td></td><td></td></t<>							
Bare Printed Circuit Board Manufacturing         3,400         3,500         3,500         3,500         2,930           Semiconductor and Related Device Manufa         28,400         29,300         29,300         29,300         0,0%         3,27           Navigational, Measuring, Electromedical, and         19,600         21,700         21,600         29,300         0,0%         1,27           Transportation Equipment Manufacturing         6,200         6,400         6,400         6,300         -1,6%         1,6%           Aerospace Product and Parts Manufacturing         5,300         5,500         5,500         0,0%         3,53           Nondurable Goods         10,700         10,000         10,100         0,0%         3,55           Service-Providing         910,800         929,100         934,500         941,000         0,7%         3,59           Trade, Transportation, and Utilities         12,0100         123,700         121,900         122,900         0,1%         1.66           Wholesale Trade         72,800         73,700         72,900         0,2%         0,7%         0,7%         0,7%         0,7%         0,7%         0,7%         0,7%         0,7%         0,7%         0,7%         0,7%         0,7%         0,7%							
Semiconductor and Related Device Manufz         28,400         29,300         29,300         29,300         0.0%         3.25           Navigational, Measuring, Electromedical, and         19,600         21,700         21,600         0.0%         10.27           Aerospace Product and Parts Manufacturing         6,200         6,400         6,400         6,300         -1.6%         1.66           Service-Providing         10,700         10,000         10,100         10,100         0.0%         3.85           Service-Providing         910,800         929,100         934,500         941,000         0.7%         3.35           Trade, Transportation, and Utilities         120,100         123,700         121,900         122,000         0.1%         1.66           Wholesale Trade         28,700         29,600         28,800         28,900         0.3%         0.77           Retail Trade         72,800         72,900         72,900         0.0%         0.9%         4.99           Food and Beverage Retailers         17,100         17,800         17,800         15,100         0.0%         4.99           General Merchandise Retailers         15,900         16,500         16,200         6,000         -2.2%         2.3%							
Navigational, Measuring, Electromedical, and Transportation Equipment Manufacturing         19,600         21,700         21,600         6,400         6,300         1.6%         1.6%           Aerospace Product and Parts Manufacturing         5,300         5,500         5,500         5,500         5,500         0.0%         3.88           Nondurable Goods         10,700         10,000         10,100         10,100         0.0%         3.83           Private Service Providing         814,500         832,500         837,600         843,000         0.6%         3.55           Trade, Transportation, and Utilities         120,100         123,700         121,900         122,000         0.1%         1.66           Wholesale Trade         28,700         29,500         28,800         28,900         0.3%         0.77           Merchant Wholesalers, Durable Goods         20,800         21,900         122,000         0.1%         1.66           Building Material and Garden Equipment and \$         6,100         5,800         5,800         5,800         0.0%         4.99           Food and Beverage Retailers         17,100         17,800         18,000         1.1%         5.33           Furniture, Home Furnishings, Electronics, and         5,200         5,300         5	5						
Transportation Equipment Manufacturing Aerospace Product and Parts Manufacturing 5,300         6,400         6,400         6,300         -1.6%         1.6%           Nondurable Goods         5,500         5,500         5,500         0.0%         3.8           Private Service Providing         910,800         929,100         934,500         941,000         0.7%         3.35           Trade, Transportation, and Utilities         120,100         123,700         121,900         122,000         0.1%         1.6%           Wholesale Trade         28,700         29,500         28,800         28,900         0.3%         0.77           Merchant Wholesalers, Durable Goods         20,800         21,900         21,400         0.5%         2.99           Retail Trade         72,800         73,700         72,900         72,900         0.0%         0.1%           Food and Beverage Retailers         17,100         17,800         17,800         18,000         1.1%         5.39           Furniture, Home Furnishings, Electronics, and         5,200         5,000         5,000         6,100         -0.6%         1.3%           Transportation and Warehousing         16,900         16,500         16,000         -0.5%         7.77         Couriers & Messengers         7,							
Aerospace Product and Parts Manufacturing         5,300         5,500         5,500         5,500         0.0%         3.85           Nondurable Goods         10,700         10,000         10,100         10,100         0.0%         3.65           Service-Providing         910,800         929,100         934,500         941,000         0.7%         3.35           Private Service Providing         814,500         832,500         843,000         0.6%         3.55           Trade, Transportation, and Utilities         120,100         123,700         121,900         122,000         0.1%         1.66           Wholesale Trade         28,700         29,500         28,800         29,900         0.6%         0.5%           Retail Trade         72,800         73,700         72,900         0.0%         0.1%           Building Material and Garden Equipment and \$,200         5,300         5,100         0.0%         -4.9%           Food and Beverage Retailers         17,100         17,800         18,000         1.1%         5.33           Furniture, Home Furnishings, Electronics, and         5,200         5,300         5,100         0.0%         -2.2%         2.3%           Clotting, Clotting Accessories, Shoe, and Jew         7,600         7,6			-				
Nondurable Goods         10,700         10,000         10,100         10,100         0,0%         -5.65           Service-Providing         910,800         929,100         934,500         941,000         0.7%         3.35           Trade, Transportation, and Utilities         120,100         123,700         122,900         0.1%         0.6%         3.55           Trade, Transportation, and Utilities         28,700         29,500         28,800         28,900         0.3%         0.7%           Merchant Wholesalers, Durable Goods         20,800         21,900         122,000         0.1%         0.5%         2.9%           Retail Trade         72,800         73,700         72,900         72,900         0.0%         -4.9%           Food and Beverage Retailers         17,100         17,800         18,000         1.1%         5.33           Furniture, Home Furnishings, Electronics, and S,200         5,300         5,100         5,600         -2.2%         2.33           Clothing, Clothing Accessories, Shoe, and Jev         7,600         7,900         7,600         7,500         -1.3%         -1.3%           Transportation and Warehousing         16,900         18,300         18,200         -0.5%         7.7%         Couriers & Messengers         <							
Service-Providing         910,800         929,100         934,500         941,000         0.7%         3.33           Private Service Providing         814,500         832,500         837,600         843,000         0.6%         3.55           Trade, Transportation, and Utilities         120,100         122,000         121,900         122,000         0.1%         1.65           Wholesale Trade         28,700         29,500         28,800         28,900         0.3%         0.7%           Merchant Wholesalers, Durable Goods         20,800         21,900         21,300         21,400         0.5%         2.95           Retail Trade         72,800         73,700         72,900         0.0%         0.1%         5.30           Food and Beverage Retailers         17,100         17,800         18,000         1.1%         5.33           Furniture, Home Furnishings, Electronics, and         5,200         5,300         5,100         0.0%         -1.99           General Merchandise Retailers         4,400         4,800         4,600         4,500         -2.2%         2.33           Clothing, Clothing Accessories, Shoe, and Jev         7,600         7,900         7,600         7,500         -1.3%           Transportation and Warehousing	-		-				
Private Service         Providing         814,500         832,500         837,600         843,000         0.6%         3.59           Trade, Transportation, and Utilities         120,100         123,700         121,900         122,000         0.1%         1.66           Wholesale Trade         28,700         29,500         28,800         28,900         0.3%         0.7%           Merchant Wholesalers, Durable Goods         20,800         21,900         21,300         21,400         0.5%         2.99           Retail Trade         72,800         73,700         72,900         72,900         0.0%         0.1%           Building Material and Garden Equipment and S         6,100         5,800         5,800         0.0%         -4.99           Furniture, Home Furnishings, Electronics, and         5,200         5,300         5,100         0.0%         -1.99           General Merchandise Retailers         15,900         16,500         16,200         16,100         -0.6%         1.33           Transportation, Warehousing and Utilities         18,600         20,500         20,200         2.0.9%         -1.3%           Transportation and Warehousing         16,900         18,500         18,300         18,200         -0.5%         7.77							
Trade, Transportation, and Utilities         120,100         123,700         121,900         122,000         0.1%         1.69           Wholesale Trade         28,700         29,500         28,800         28,900         0.3%         0.77           Merchant Wholesalers, Durable Goods         20,800         21,900         21,400         0.5%         2.990           Retail Trade         72,800         73,700         72,900         0.0%         0.1%         1.5%           Food and Beverage Retailers         17,100         17,800         17,800         18,000         1.1%         5.39           Furniture, Home Furnishings, Electronics, and         5,200         5,300         5,100         0.0%         -1.9%           General Merchandise Retailers         15,900         16,500         16,00         -1.3%         -1.3%           Transportation, Warehousing and Utilities         18,600         20,500         20,200         0.0%         8.69           Transportation and Warehousing         16,900         18,500         18,300         18,200         -0.5%         7.77           Couriers & Messengers         7,100         7,400         6,900         0.0%         -2.8%           Information         108,200         104,200         10	-						
Wholesale Trade         28,700         29,500         28,800         28,900         0.3%         0.75           Merchant Wholesalers, Durable Goods         20,800         21,900         21,300         21,400         0.5%         2.95           Retail Trade         72,800         73,700         72,900         72,900         0.0%         0.1%           Building Material and Garden Equipment and S         6,100         5,800         5,800         5,800         0.0%         -4.99           Food and Beverage Retailers         17,100         17,800         17,800         18,000         1.1%         5.39           Furniture, Home Furnishings, Electronics, and         5,200         5,300         5,100         0.0%         -1.99           General Merchandise Retailers         15,900         16,500         16,200         16,100         -0.6%         1.33           Health and Personal Care Retailers         4,400         4,800         4,600         4,500         -2.2%         2.33           Clothing, Clothing Accessories, Shoe, and Jew         7,600         7,900         7,600         7,500         -1.3%         -1.3%         -1.3%         -1.3%         -1.3%         -1.3%         -1.3%         -1.3%         -1.3%         -1.3%         -1.3%							
Merchant Wholesalers, Durable Goods         20,800         21,900         21,300         21,400         0.5%         2.99           Retail Trade         72,800         73,700         72,900         72,900         0.0%         0.11           Building Material and Garden Equipment and S         6,100         5,800         5,800         5,800         0.0%         -4.99           Food and Beverage Retailers         17,100         17,800         17,800         18,000         1.1%         5.33           Furniture, Home Furnishings, Electronics, and         5,200         5,300         5,100         0.0%         -4.99           General Merchandise Retailers         15,900         16,500         16,200         16,100         -0.6%         1.39           Health and Personal Care Retailers         4,400         4,800         4,600         4,500         -2.2%         2.35           Clothing, Clothing Accessories, Shoe, and Jew         7,600         7,900         7,600         7,500         -1.3%         -1.35           Transportation and Warehousing         16,900         18,500         18,300         18,200         -0.5%         7.75           Couriers & Messengers         7,100         7,400         6,900         6,900         0.0%         -2.86 <td></td> <td></td> <td></td> <td></td> <td></td> <td></td> <td></td>							
Retail Trade         72,800         73,700         72,900         72,900         0.0%         0.19           Building Material and Garden Equipment and S         6,100         5,800         5,800         5,800         0.0%         -4.99           Food and Beverage Retailers         17,100         17,800         17,800         18,000         1.1%         5.39           Furniture, Home Furnishings, Electronics, and General Merchandise Retailers         15,900         16,500         16,200         16,100         -0.6%         1.33           General Merchandise Retailers         4,400         4,800         4,600         4,500         -2.2%         2.39           Clothing, Clothing Accessories, Shoe, and Jev         7,600         7,900         7,600         7,500         -1.3%         -1.39           Transportation, Warehousing         16,900         18,500         18,300         18,300         18,200         0.0%         2.28           Couriers & Messengers         7,100         7,400         6,900         6,900         0.0%         1.99           Publishing Industries         38,700         39,500         39,400         39,200         -0.5%         1.39           Financial Activities         5,300         5,400         5,400         0.0% <td></td> <td></td> <td></td> <td></td> <td></td> <td></td> <td></td>							
Building Material and Garden Equipment and \$         6,100         5,800         5,800         5,800         0.0%         -4.99           Food and Beverage Retailers         17,100         17,800         17,800         18,000         1.1%         5.39           Furniture, Home Furnishings, Electronics, and General Merchandise Retailers         15,900         16,500         16,200         16,100         -0.6%         1.39           Health and Personal Care Retailers         4,400         4,800         4,600         4,500         -2.2%         2.33           Clothing, Clothing Accessories, Shoe, and Jev         7,600         7,600         7,500         -1.3%         -1.37           Transportation and Warehousing         16,900         18,500         18,300         18,200         -0.5%         7.79           Couriers & Messengers         7,100         7,400         6,900         6,900         0.0%         -2.8%           Information         108,200         104,200         104,500         105,000         0.5%         -3.0%           Funnitities         37,800         37,700         37,700         37,500         -0.5%         -3.0%           Information         108,200         104,200         104,500         105,000         0.5%         -0.5%<							
Food and Beverage Retailers         17,100         17,800         17,800         18,000         1.1%         5.39           Furniture, Home Furnishings, Electronics, and General Merchandise Retailers         15,900         16,500         16,200         16,100         -0.6%         1.39           Health and Personal Care Retailers         4,400         4,800         4,600         4,500         -2.2%         2.33           Clothing, Clothing Accessories, Shoe, and Jev         7,600         7,900         7,600         7,500         -1.3%         -1.39           Transportation, Warehousing and Utilities         18,600         20,200         20,200         0.0%         8.69           Transportation and Warehousing         16,900         18,500         18,300         18,200         -0.5%         7.79           Couriers & Messengers         7,100         7,400         6,900         6,900         0.0%         -3.09           Publishing Industries         38,700         39,500         39,400         39,200         -0.5%         1.39           Finance and Insurance         22,700         21,400         21,400         21,300         -0.5%         -6.29           Credit Intermediation and Related Activities int         13,400         12,200         12,300         -0.5							
Furniture, Home Furnishings, Electronics, and General Merchandise Retailers         5,200         5,300         5,100         5,100         0.0%         -1.99           General Merchandise Retailers         15,900         16,500         16,200         16,100         -0.6%         1.39           Health and Personal Care Retailers         4,400         4,800         4,600         4,500         -2.2%         2.33           Clothing, Clothing Accessories, Shoe, and Jew         7,600         7,900         7,600         7,500         -1.3%         -1.33           Transportation, Warehousing         and Utilities         18,600         20,200         20,200         0.0%         8.69           Couriers & Messengers         7,100         7,400         6,900         6,900         0.5%         -3.09           Information         108,200         104,200         104,500         105,000         0.5%         -3.09           Publishing Industries         38,700         39,500         39,400         39,200         -0.5%         -1.3%           Financial Activities         37,800         37,700         37,700         37,500         -0.5%         -0.8%           Finance and Insurance         22,700         21,400         21,400         21,300         -0.5%<							
General Merchandise Retailers         15,900         16,500         16,200         16,100         -0.6%         1.39           Health and Personal Care Retailers         4,400         4,800         4,600         4,500         -2.2%         2.39           Clothing, Clothing Accessories, Shoe, and Jev         7,600         7,900         7,600         7,500         -1.3%         -1.39           Transportation, Warehousing and Utilities         18,600         20,500         20,200         20,200         0.0%         8.69           Transportation and Warehousing         16,900         18,500         18,300         18,200         -0.5%         7.79           Couriers & Messengers         7,100         7,400         6,900         6,900         0.0%         -2.86           Information         108,200         104,200         104,500         105,000         0.5%         -3.09           Publishing Industries         38,700         39,500         39,400         39,200         -0.5%         -3.09           Financial Activities         5,300         5,400         5,400         0.0%         1.99           Finance and Insurance         22,700         21,400         21,400         21,300         -0.5%         -6.29           Cred							
Health and Personal Care Retailers         4,400         4,800         4,600         4,500         -2.2%         2.39           Clothing, Clothing Accessories, Shoe, and Jew Transportation, Warehousing and Utilities         18,600         20,500         20,200         20,200         0.0%         8.69           Transportation, Warehousing and Utilities         18,600         20,500         20,200         20,200         0.0%         8.69           Transportation and Warehousing         16,900         18,500         18,300         18,200         -0.5%         7.79           Couriers & Messengers         7,100         7,400         6,900         6,900         0.0%         -2.8%           Information         108,200         104,200         104,500         105,000         0.5%         -3.0%           Publishing Industries         38,700         39,500         39,400         39,200         -0.5%         1.3%           Telecommunications         5,300         5,400         5,400         0.0%         1.9%           Financial Activities         37,800         37,700         37,700         37,500         -0.5%         -6.2%           Credit Intermediation and Related Activities int         13,400         12,200         12,300         12,200         -0.6% <td></td> <td></td> <td></td> <td></td> <td></td> <td></td> <td></td>							
Clothing, Clothing Accessories, Shoe, and Jew Transportation, Warehousing and Utilities         7,600         7,900         7,600         7,500         -1.3%         -1.3%           Transportation, Warehousing and Warehousing         16,900         18,500         20,200         20,200         0.0%         8.69           Couriers & Messengers         7,100         7,400         6,900         6,900         0.0%         -2.89           Information         108,200         104,200         104,500         105,000         0.5%         -3.09           Publishing Industries         38,700         39,500         39,400         39,200         -0.5%         1.39           Financial Activities         5,300         5,400         5,400         0.0%         1.99           Finance and Insurance         22,700         21,400         21,400         21,300         -0.5%         -6.29           Credit Intermediation and Related Activities in         13,400         12,200         12,300         12,200         -0.6%         7.39           Real Estate         12,900         14,000         14,000         13,900         -0.7%         7.89           Professional and Business Services         246,300         252,700         256,200         254,800         -0.5%							
Transportation, Warehousing and Utilities         18,600         20,500         20,200         20,200         0.0%         8.69           Transportation and Warehousing         16,900         18,500         18,300         18,200         -0.5%         7.79           Couriers & Messengers         7,100         7,400         6,900         6,900         0.0%         -2.89           Information         108,200         104,200         104,500         105,000         0.5%         -3.09           Publishing Industries         38,700         39,500         39,400         39,200         -0.5%         1.39           Telecommunications         5,300         5,400         5,400         0.0%         1.99           Financial Activities         37,800         37,700         37,700         37,500         -0.5%         -0.89           Finance and Insurance         22,700         21,400         21,400         21,300         -0.5%         -6.29           Credit Intermediation and Related Activities in         13,400         12,200         12,300         16,200         -0.6%         7.39           Real Estate & Rental & Leasing         15,100         16,300         16,300         16,200         -0.6%         7.39           Profession							
Transportation and Warehousing16,90018,50018,30018,200-0.5%7.79Couriers & Messengers7,1007,4006,9006,9000.0%-2.89Information108,200104,200104,500105,0000.5%-3.09Publishing Industries38,70039,50039,40039,200-0.5%1.39Telecommunications5,3005,4005,4000.0%1.99Financial Activities37,80037,70037,70037,500-0.5%-0.89Finance and Insurance22,70021,40021,40021,300-0.5%-6.29Credit Intermediation and Related Activities ind13,40012,20012,30012,200-0.6%7.39Real Estate & Rental & Leasing15,10016,30016,30016,200-0.6%7.39Professional and Business Services246,300252,700256,200254,800-0.5%3.59Professional, Scientific, and Technical Services167,900173,300174,200174,3000.1%3.89Architectural, Engineering, and Related Servi18,80019,20019,40019,4000.0%3.29Computer Systems Design and Related Servi87,30090,70091,30091,7000.4%5.09							
Couriers & Messengers7,1007,4006,9006,9000.0%-2.89Information108,200104,200104,500105,0000.5%-3.09Publishing Industries38,70039,50039,40039,200-0.5%1.39Telecommunications5,3005,4005,4005,4000.0%1.99Financial Activities37,80037,70037,70037,500-0.5%-0.89Finance and Insurance22,70021,40021,40021,300-0.5%-6.29Credit Intermediation and Related Activities ind13,40012,20012,30012,200-0.6%7.39Real Estate & Rental & Leasing15,10016,30016,30016,200-0.6%7.39Professional and Business Services246,300252,700256,200254,800-0.5%3.59Professional, Scientific, and Technical Services167,900173,300174,200174,3000.1%3.89Architectural, Engineering, and Related Servi18,80019,20019,40019,4000.0%3.29Computer Systems Design and Related Servi87,30090,70091,30091,7000.4%5.09	-						
Information         108,200         104,200         104,500         105,000         0.5%         -3.09           Publishing Industries         38,700         39,500         39,400         39,200         -0.5%         1.39           Telecommunications         5,300         5,400         5,400         5,400         0.0%         1.99           Financial Activities         37,800         37,700         37,700         37,500         -0.5%         -0.89           Finance and Insurance         22,700         21,400         21,300         -0.5%         -6.29           Credit Intermediation and Related Activities ind         13,400         12,200         12,300         12,200         -0.6%         -9.09           Real Estate & Rental & Leasing         15,100         16,300         16,300         16,200         -0.6%         7.39           Real Estate         12,900         14,000         14,000         13,900         -0.7%         7.89           Professional and Business Services         246,300         252,700         256,200         254,800         -0.5%         3.59           Architectural, Engineering, and Related Servi         18,800         19,200         19,400         174,300         0.1%         3.29           Co							
Publishing Industries         38,700         39,500         39,400         39,200         -0.5%         1.39           Telecommunications         5,300         5,400         5,400         5,400         0.0%         1.99           Financial Activities         37,800         37,700         37,700         37,500         -0.5%         -0.89           Finance and Insurance         22,700         21,400         21,300         -0.5%         -6.29           Credit Intermediation and Related Activities ind         13,400         12,200         12,300         12,200         -0.6%         -9.09           Real Estate & Rental & Leasing         15,100         16,300         16,300         16,200         -0.6%         7.39           Professional and Business Services         246,300         252,700         256,200         254,800         -0.5%         3.59           Professional, Scientific, and Technical Services         167,900         173,300         174,200         174,300         0.1%         3.89           Architectural, Engineering, and Related Servi         18,800         19,200         19,400         19,400         0.0%         3.29           Computer Systems Design and Related Servi         87,300         90,700         91,300         91,700         0							
Telecommunications         5,300         5,400         5,400         5,400         1.99           Financial Activities         37,800         37,700         37,700         37,500         -0.5%         -0.89           Finance and Insurance         22,700         21,400         21,400         21,300         -0.5%         -6.29           Credit Intermediation and Related Activities ind         13,400         12,200         12,300         12,200         -0.8%         -9.09           Real Estate & Rental & Leasing         15,100         16,300         16,300         16,200         -0.6%         7.39           Real Estate         12,900         14,000         14,000         13,900         -0.7%         7.89           Professional and Business Services         246,300         252,700         256,200         254,800         -0.5%         3.59           Professional, Scientific, and Technical Services         167,900         173,300         174,200         174,300         0.1%         3.89           Architectural, Engineering, and Related Servi         18,800         19,200         19,400         19,400         0.0%         3.29           Computer Systems Design and Related Servi         87,300         90,700         91,300         91,700         0.4%							
Financial Activities         37,800         37,700         37,700         37,500         -0.5%         -0.89           Finance and Insurance         22,700         21,400         21,400         21,300         -0.5%         -6.29           Credit Intermediation and Related Activities ind         13,400         12,200         12,300         12,200         -0.6%         -9.99           Real Estate & Rental & Leasing         15,100         16,300         16,300         16,200         -0.6%         7.39           Real Estate         12,900         14,000         14,000         13,900         -0.7%         7.89           Professional and Business Services         246,300         252,700         256,200         254,800         -0.5%         3.59           Professional, Scientific, and Technical Services         167,900         173,300         174,200         174,300         0.1%         3.89           Architectural, Engineering, and Related Servi         18,800         19,200         19,400         19,400         0.0%         3.29           Computer Systems Design and Related Servi         87,300         90,700         91,300         91,700         0.4%         5.09	_						
Finance and Insurance         22,700         21,400         21,400         21,300         -0.5%         -6.29           Credit Intermediation and Related Activities ind         13,400         12,200         12,300         12,200         -0.8%         -9.09           Real Estate & Rental & Leasing         15,100         16,300         16,300         16,200         -0.6%         7.39           Real Estate         12,900         14,000         14,000         13,900         -0.7%         7.89           Professional and Business Services         246,300         252,700         256,200         254,800         -0.5%         3.59           Professional, Scientific, and Technical Services         167,900         173,300         174,200         174,300         0.1%         3.89           Architectural, Engineering, and Related Servi         18,800         19,200         19,400         19,400         0.0%         3.29           Computer Systems Design and Related Servi         87,300         90,700         91,300         91,700         0.4%         5.09			-				
Credit Intermediation and Related Activities ind Real Estate & Rental & Leasing         13,400         12,200         12,300         12,200         -0.8%         -9.09           Real Estate & Rental & Leasing         15,100         16,300         16,300         16,200         -0.6%         7.39           Real Estate         12,900         14,000         14,000         13,900         -0.7%         7.89           Professional and Business Services         246,300         252,700         256,200         254,800         -0.5%         3.59           Professional, Scientific, and Technical Services         167,900         173,300         174,200         174,300         0.1%         3.89           Architectural, Engineering, and Related Servi         18,800         19,200         19,400         19,400         0.0%         3.29           Computer Systems Design and Related Servi         87,300         90,700         91,300         91,700         0.4%         5.09							
Real Estate & Rental & Leasing         15,100         16,300         16,300         16,200         -0.6%         7.39           Real Estate         12,900         14,000         14,000         13,900         -0.7%         7.89           Professional and Business Services         246,300         252,700         256,200         254,800         -0.5%         3.59           Professional, Scientific, and Technical Services         167,900         173,300         174,200         174,300         0.1%         3.89           Architectural, Engineering, and Related Servi         18,800         19,200         19,400         19,400         0.0%         3.29           Computer Systems Design and Related Servi         87,300         90,700         91,300         91,700         0.4%         5.09							
Real Estate         12,900         14,000         14,000         13,900         -0.7%         7.8%           Professional and Business Services         246,300         252,700         256,200         254,800         -0.5%         3.5%           Professional, Scientific, and Technical Services         167,900         173,300         174,200         174,300         0.1%         3.8%           Architectural, Engineering, and Related Servi         18,800         19,200         19,400         19,400         0.0%         3.2%           Computer Systems Design and Related Servi         87,300         90,700         91,300         91,700         0.4%         5.0%							
Professional and Business Services         246,300         252,700         256,200         254,800         -0.5%         3.5%           Professional, Scientific, and Technical Services         167,900         173,300         174,200         174,300         0.1%         3.8%           Architectural, Engineering, and Related Servi         18,800         19,200         19,400         19,400         0.0%         3.2%           Computer Systems Design and Related Servi         87,300         90,700         91,300         91,700         0.4%         5.0%	5						7.3%
Professional, Scientific, and Technical Services         167,900         173,300         174,200         174,300         0.1%         3.8%           Architectural, Engineering, and Related Servi         18,800         19,200         19,400         19,400         0.0%         3.2%           Computer Systems Design and Related Servi         87,300         90,700         91,300         91,700         0.4%         5.0%							7.8%
Architectural, Engineering, and Related Servi         18,800         19,200         19,400         19,400         0.0%         3.29           Computer Systems Design and Related Servi         87,300         90,700         91,300         91,700         0.4%         5.09							3.5%
Computer Systems Design and Related Serv 87,300 90,700 91,300 91,700 0.4% 5.0%							3.8%
			-				3.2%
Scientific Research and Development Service 26,400 26,900 27,000 26,900 -0.4% 1.99							5.0%
	Scientific Research and Development Service	26,400	26,900	27,000	26,900	-0.4%	1.9%

April 21, 2023 Employment Development Department Labor Market Information Division (916) 262-2162

#### San Jose Sunnyvale Santa Clara MSA

(San Benito and Santa Clara Counties) Industry Employment & Labor Force March 2022 Benchmark

Data Not Seasonally	Adjusted
---------------------	----------

Data Not Seasonally Adjusted	Mar 22	Jan 23	Feb 23	Mar 23	Percent	Change
			Revised	Prelim	Month	Year
Management of Companies and Enterprises	15,000	15,600	15,600	15,700	0.6%	4.7%
Administrative and Support and Waste Manage	63,400	63,800	66,400	64,800	-2.4%	2.2%
Administrative and Support Services	60,200	61,000	63,500	61,900	-2.5%	2.8%
Employment Services	24,300	25,000	26,100	25,800	-1.1%	6.2%
Private Education and Health Services	186,200	190,600	192,700	195,800	1.6%	5.2%
Private Educational Services	47,500	47,900	<i>'</i>	50,900	1.4%	7.2%
Private Colleges, Universities, and Profession	30,100	29,800	31,200	31,300	0.3%	4.0%
Health Care and Social Assistance	138,700	142,700	142,500	144,900	1.7%	4.5%
Ambulatory Health Care Services	49,000	50,400	50,100	51,700	3.2%	5.5%
Hospitals	31,400	32,600	32,600	32,800	0.6%	4.5%
Nursing and Residential Care Facilities	12,700	13,200	13,200	13,300	0.8%	4.7%
Social Assistance	45,600	46,500	46,600	47,100	1.1%	3.3%
Leisure and Hospitality	91,200	99,400	100,500	103,200	2.7%	13.2%
Accommodation and Food Services	77,400	80,700	<i>'</i>	84,000		8.5%
Accommodation	6,100	7,300	7,400	7,400	0.0%	21.3%
Food Services and Drinking Places	71,300	73,400	74,700	76,600	2.5%	7.4%
Restaurants and Other Eating Places	61,900	62,800	63,500	65,000	2.4%	5.0%
Other Services	24,700	24,200	24,100	24,700	2.5%	0.0%
Government	96,300	96,600	96,900	98,000	1.1%	1.8%
Federal Government	10,300	10,000	10,100	10,100	0.0%	-1.9%
Department of Defense	700	600	600	600	0.0%	-14.3%
State & Local Government	86,000	86,600	86,800	87,900	1.3%	2.2%
State Government	7,000	7,000	6,600	7,000	6.1%	0.0%
State Government Educational Services	5,100	5,300	4,900	5,300	8.2%	3.9%
State Government Excluding Education	1,900	1,700	1,700	1,700	0.0%	-10.5%
Local Government	79,000	79,600	80,200	80,900	0.9%	2.4%
Local Government Educational Services	38,800	38,700		39,600	1.3%	2.1%
Local Government excluding Educational Serv	40,200	40,900	41,100	41,300	0.5%	2.7%
County	22,400	22,800	23,000	23,000	0.0%	2.7%
City	13,000	13,400	13,400	13,500	0.7%	3.8%
Special Districts plus Indian Tribes	4,800	4,700	4,700	4,800	2.1%	0.0%

#### Notes:

(1) Civilian labor force data are by place of residence; include self-employed individuals, unpaid family workers, household domestic workers, & workers on strike.Data may not add due to rounding. The unemployment rate is calculated using unrounded data.

(2) Industry employment is by place of work; excludes self-employed individuals, unpaid family workers, household domestic workers, & workers on strike. Data may not add due to rounding.

These data are produced by the Labor Market Information Division of the California Employment Development Department (EDD). Questions should be directed to: Nicolle Stone 916-530-1755 or Juliet Moeur 916-940-9664

These data, as well as other labor market data, are available via the Internet at http://www.labormarketinfo.edd.ca.gov. If you need assistance, please call (916) 262-2162.

#####

EMPLOYMENT DEVELOPMENT DEPARTMENT Labor Market Information Division 1901 Zanker Road San Jose, CA 95112

Contact: Nicolle Stone (916) 530-1755

#### SAN JOSE-SUNNYVALE-SANTA CLARA METROPOLITAN STATISTICAL AREA (MSA) (SAN BENITO AND SANTA CLARA COUNTIES) <u>Private education and health services gained 3,100 jobs over the month</u>

The unemployment rate in the San Jose-Sunnyvale-Santa Clara MSA was 3.3 percent in March 2023, up from a revised 3.2 percent in February 2023, and above the year-ago estimate of 2.9 percent. This compares with an unadjusted unemployment rate of 4.8 percent for California and 3.6 percent for the nation during the same period. The unemployment rate was 6.7 percent in San Benito County, and 3.2 percent in Santa Clara County.

**Between February 2023 and March 2023**, total employment in the San Jose-Sunnyvale-Santa Clara MSA, which also includes San Benito County, rose by 5,500 jobs to total 1,180,400.

- Private education and health services (up 3,100 jobs) led the overall month-over industry growth, with most of the gains concentrated in health care and social assistance (up 2,400).
- Leisure and hospitality added a total of 2,700 jobs. Most of the growth was due to food services and drinking places logging an increase of 1,900 jobs.
- Government had an increase of 1,100 jobs. Local government added 700 jobs while state government gained 400 jobs.
- Meanwhile, professional and business services (down 1,400 jobs) experienced net losses. Specifically, administrative and support and waste management and remediation services declined by 1,600 jobs.
- Construction (down 1,200 jobs) also had significant cutbacks in specialty trade contractors (down 700) and construction of buildings (down 400).

Between March 2022 and March 2023, combined employment in the South Bay counties of San Benito and Santa Clara, increased by 37,700 jobs, or 3.3 percent.

- Leisure and hospitality added 12,000 jobs, accounting for nearly 32 percent of the overall year-over employment gains.
- Private education and health services picked up 9,600 jobs, with improvements in both health care and social assistance (up 6,200) and private educational services (up 3,400).
- Professional and business services recorded an increase of 8,500 jobs. Professional, scientific, and technical services (up 6,400) accounted for about 75 percent of the expansion.
- Manufacturing expanded payrolls by 5,800 jobs. Durable goods added 6,400 jobs, while non-durable goods (down 600) slightly offset the total industry gains.
- On the contrary, the information sector experienced a net decrease of 3,200 jobs over the year.

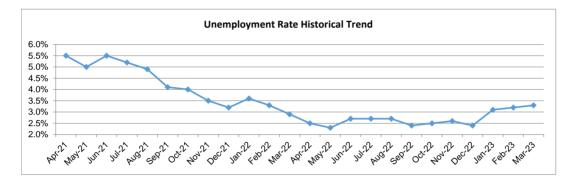
State of California EMPLOYMENT DEVELOPMENT DEPARTMENT Labor Market Information Division 1901 Zanker Road San Jose, CA 95112 April 21, 2023

Nicolle Stone 916-530-1755

#### IMMEDIATE RELEASE SAN JOSE-SUNNYVALE-SANTA CLARA METROPOLITAN STATISTICAL AREA (MSA)

## (San Benito and Santa Clara Counties)

The unemployment rate in the San Jose-Sunnyvale-Santa Clara MSA was 3.3 percent in March 2023, up from a revised 3.2 percent in February 2023, and above the year-ago estimate of 2.9 percent. This compares with an unadjusted unemployment rate of 4.8 percent for California and 3.6 percent for the nation during the same period. The unemployment rate was 6.7 percent in San Benito County, and 3.2 percent in Santa Clara County.



Revised Prelim Change Mar-2022 Prelim Change	Industry	Feb-2023	Mar-2023	Change	Mar-2022	Mar-2023	Change
Revised Tream	Industry	Revised	Prelim	Change	10101-2022	Prelim	Change

Total Wage and						
-	4 474 000	4 4 9 9 4 9 9	5 500	4 4 4 2 7 0 0	4 400 400	27 700
Salary	1,174,900	1,180,400	5,500	 1,142,700	1,180,400	37,700
Total Farm	4,200	4,300	100	4,500	4,300	(200)
Total Nonfarm	1,170,700	1,176,100	5,400	 1,138,200	1,176,100	37,900
Mining, Logging,						
and Construction	55,600	54,400	(1,200)	52,500	54,400	1,900
Mining and						
Logging	200	200	0	200	200	0
Construction	55,400	54,200	(1,200)	52,300	54,200	1,900
Manufacturing	180,600	180,700	100	174,900	180,700	5,800
Trade,						
Transportation,						
and Utilities	121,900	122,000	100	120,100	122,000	1,900
Information	104,500	105,000	500	 108,200	105,000	(3,200)
Financial						
Activities	37,700	37,500	(200)	37,800	37,500	(300)
Professional and						
<b>Business Services</b>	256,200	254,800	(1,400)	246,300	254,800	8,500
Private Education						
and Health						
Services	192,700	195,800	3,100	186,200	195,800	9,600
Leisure and						,
Hospitality	100,500	103,200	2,700	91,200	103,200	12,000
Other Services	24,100	24,700	600	24,700	24,700	0
Government	96,900	98,000	1,100	96,300	98,000	1,700

Notes: Data not adjusted for seasonality. Data may not add due to rounding Labor force data are revised month to month Additional data are available on line at www.labormarketinfo.edd.ca.gov

#### Expenditures through MARCH 2023

AA311029 (7/1/2022-6/30/2024)

L/O AVSN 292 & 293 (\$6,872 & 27,300)			\$	34,172.00
	Exp.	\$ thru MAR	U	nspent Bal.
Program	\$	34,172.00	\$	-
Total	\$	34,172.00	\$	-

ADULT 201/2 (37,438) & 202 (167,305)			\$	204,743.00
	Exp	o. \$ thru MAR	ι	Inspent Bal.
Core Reg	\$	19,877.00		
Intensive	\$	51,314.00		
Other - Training	\$	24,647.00		
Supp. Svcs.	\$	1,934.00		
Other	\$	24,068.00		
ITA - Training	\$	19,372.00		
OJT - Training	\$	29,941.00		24%
Admin	\$	7,387.00		
Total	\$	178,540.00	\$	26,203.00

WIA YOUTH 301	\$ 212,325.00	
	Exp. \$ thru MAR	Unspent Bal.
In-School	\$ 15,767.00	
Out of School	\$ 155,586.00	
Youth ITA/SS	\$ 9,649.00	
Youth Out of School/Work Exp.	\$ 944.00	
Admin	\$ 20,623.00	
Total	\$ 202,569.00	\$ 9,756.00

D.W. 501/2 (45,756) & (181,779)			\$	227,535.00
	Exp	o.\$thru MAR	ι	Inspent Bal.
Core Reg.	\$	31,180.00		
Intensive	\$	78,546.00		
Other - Training	\$	34,690.00		
Supp. Svcs.	\$	-		
Other	\$	13,876.00		
ITA - Training	\$	2,107.00		
OJT - Training	\$	-		1%
Admin	\$	4,060.00		
Total	\$	164,459.00	\$	63,076.00
D D 540/4 (22 250) 0 544 (02 205 )			~	446 453 00

R.R. 540/1 (23,358) & 541 (92,795 )		\$ 116,153.00
	Exp. \$ thru MAR	Unspent Bal.
Other	\$ 110,273.00	
Total	\$ 110,273.00	\$ 5,880.00

AA211029 (7/1/21-6/30/2023)

L/O AVERSION 292 (5,519) & 293 (23,476)			\$	28,995.00
	Exp	. \$ thru MAR	U	nspent Bal.
Program	\$	28,995.00	\$	-
Total	\$	28,995.00	\$	-

ADULT 201/2 (33,477) &(157,780)			\$ 191,257.00
	Exp	o. \$ thru MAR	Unspent Bal.
Core Reg	\$	28,506.00	
Intensive	\$	11,229.00	
Other - Training	\$	25,786.00	
Supp. Svcs.	\$	1,864.00	
Other	\$	14,831.00	
ITA - Training	\$	58,133.00	53%
OJT - Training	\$	33,150.00	
Admin	\$	17,758.00	
Total	\$	191,257.00	\$ -

WIA YOUTH 301	\$ 197,749.00	
	Exp. \$ thru MAR	Unspent Bal.
In-School	\$ 377.00	
Out of School	\$ 148,150.00	
Youth ITA/SS	\$ 5,739.00	
Youth Out of School/Work Exp.	\$ 23,709.00	12%
Admin	\$ 19,774.00	
Total	\$ 197,749.00	\$-

D.W. 501/2 (42,411) & (180,459)	\$ 222,870.00	
	Exp. \$ thru MAR	Unspent Bal.
Core Reg	\$ 14,235.00	
Intensive	\$ 100,839.00	
Other - Training	\$ 36,915.00	
Supp. Svcs.	\$ 311.00	
Other	\$ 18,742.00	
ITA - Training	\$ 14,526.00	15%
OJT - Training	\$ 19,410.00	
Admin	\$ 17,892.00	
Total	\$ 222,870.00	\$-
R.R. 540/1 (18,456) & 541 (78,533)		\$ 96,989.00
	Exp. \$ thru MAR	Unspent Bal.

	Exp.	Ş UITU IVIAR	Unspent bal.
Other	\$	96,989.00	
Total	\$	96,989.00	\$-

#### #REF!

#### WIOA Budget / Expenditures FY 2022/2023

AA311029 (7/1/2022-6/30/2024)						
L/O AVSN 292 8	\$	34,172.00				
		Exp. \$ thru MAR		Unspent Bal.		
Program	\$	34,172.00	\$	-		
Total	\$	34,172.00	\$	-		

ADULT 201/2 (37	7,438	) & 202 (167,305)	\$ 204,743.00
		Exp. \$ thru MAR	Unspent Bal.
Core Reg	\$	19,877.00	
Intensive	\$	51,314.00	
Other - Training	\$	24,647.00	
Supp. Svcs.	\$	1,934.00	
Other	\$	24,068.00	
ITA - Training	\$	19,372.00	
OJT - Training	\$	29,941.00	24%
Admin	\$	7,387.00	
Total	\$	178,540.00	\$ 26,203.00

WIA YOUTH 301				212,325.00
		Exp. \$ thru MAR		Unspent Bal.
In-School	\$	15,767.00		
Out of School	\$	155,586.00		
Youth ITA	\$	9,649.00		
Youth Out of Sc	\$	944.00		
Admin	\$	20,623.00		
Total	\$	202,569.00	\$	9,756.00

D.W. 501/2 (45,	756) &	(181,779)	\$ 227,535.00
		Exp. \$ thru MAR	
Core Reg	\$	31,180.00	
Intensive	\$	78,546.00	
Other - Training	\$	34,690.00	
Supp. Svcs.	\$	-	
Other	\$	13,876.00	
ITA - Training	\$	2,107.00	
OJT - Training	\$	-	1%
Admin	\$	4,060.00	
Total	\$	164,459.00	\$ 63,076.00

R.R. 540/1 (17,441) & 541 ( 86,655 )			\$ 116,153.00
	E	cp. \$ thru MAR	Unspent Bal.
Other	\$	110,273.00	
Total	\$	110,273.00	\$ 5,880.00

Allocation					
ADULT 201	\$	37,438.00			
ADULT 202	\$	167,305.00			
D.W. 501	\$	45,756.00			
D.W. 502	\$	181,779.00			
Subtotal	\$	432,278.00			
Total Adult/DW	\$	432,278.00			
YTD Training August 2022	\$	51,420.00	12%		
**SBCWDB is not using Leve	rage	d Resources di	uring		

PY 2020-21 to meet minimum tranining requirement

A	lloca	tion			
Youth 301	\$	212,325.00			
Subtotal	\$	212,325.00			
10% Admin	\$	21,232.50			
Total Youth	\$	191,092.50			
YTD Training August 2022	\$	944.00	0%		
**SBCWDB is not using Leveraged Resources during					

PY 2020-21 to meet minimum tranining requirement

#### #REF!

AA211029 (7/1/21-6/30/2023)						
L/O AVERSION	\$	28,995.00				
		Exp. \$ thru MAR		Unspent Bal.		
Program	\$	28,995.00	\$	-		
Total	\$	28,995.00	\$	-		

ADULT 201/2 (3	3,477	) &(157,780)	\$ 191,257.00
		Exp. \$ thru MAR	Unspent Bal.
Core Reg	\$	28,506.00	
Intensive	\$	11,229.00	
Other - Trainin	\$	25,786.00	
Supp. Svcs.	\$	1,864.00	
Other	\$	14,831.00	
ITA - Training	\$	58,133.00	
OJT - Training	\$	33,150.00	
Admin	\$	17,758.00	
Total	\$	191,257.00	\$ -

WIA YOUTH 30	)1	\$ 197,749.00	
		Exp. \$ thru MAR	Unspent Bal.
In-School	\$	377.00	
Out of School	\$	148,150.00	
Youth ITA	\$	5,739.00	
Youth Out of S	\$	23,709.00	
Admin	\$	19,774.00	
Total	\$	197,749.00	\$ -

		1537
D.W. 501/2 (42	\$ 222,870.00	
	Exp. \$ thru MAR	Unspent Bal.
Core Reg	\$ 14,235.00	
Intensive	\$ 100,839.00	
Other - Trainin	\$ 36,915.00	
Supp. Svcs.	\$ 311.00	
Other	\$ 18,742.00	
ITA - Training	\$ 14,526.00	
OJT - Training	\$ 19,410.00	
Admin	\$ 17,892.00	
Total	\$ 222,870.00	\$ -

R.R. 540/1 (18,	540/1 (18,456) & 541 (78,533)			96,989.00
		Exp. \$ thru MAR		Unspent Bal.
Other	\$	96,989.00		
Total	\$	96,989.00	\$	-

)
)
)
)
)
)
30%
)(

\*\*SBCWDB is not using Leveraged Resources during

PY 2021-22 to meet minimum tranining requirement

Allocation							
Youth 301	\$	197,749.00					
Subtotal	\$	197,749.00					
10% Admin	\$	19,774.90					
Total Youth	\$	177,974.10					
YTD Training August 2022	\$	23,709.00	13%				

\*\*SBCWDB is not using Leveraged Resources during

PY 2021-22 to meet minimum tranining requirement

#### MEMORANDUM

May 2023

TO: Workforce Development Board (WDB) Members

FROM: Sylvia Jacquez, Program Manager; Enrique Arreola, Deputy Director

#### Summary of EDD Workforce Services Directives and Workforce Services Information Notices

**Background/Summary (Directives):** Directives provide policy and guidance regarding various Workforce Services program requirements, funding and activities for EDD Workforce Services Staff and Workforce Partners.

**Background/Summary (Information Notices):** The Employment Development Department (EDD) issues Workforce Services Information Notices (WSIN) to disseminate announcements, general information, and procedural guidance on departmental programs for EDD staff, workforce partners, stakeholders, and other individuals in the workforce development system. Through the Workforce Innovation and Opportunity Act and the Wagner-Peyser Act, the EDD administers programs for veterans, youth, dislocated workers, people with disabilities, including Trade Adjustment Assistance, CalJOBS<sup>SM</sup>, employer incentives and more. Directives provide policy and guidance regarding various Workforce Services program requirements, funding, and activities for EDD Workforce Services Staff and Workforce Partners.

Workforce Service Directives: https://www.edd.ca.gov/Jobs\_and\_Training/Active\_Directives.htm

WSD22-14 Local Area Subsequent Designation and Local Board Recertification PY 23-25–This policy provides guidance and establishes the procedures regarding subsequent designation of Local Workforce Development Areas (Local Area) and recertification of Local Workforce Development Boards (Local Board) under the Workforce Innovation and Opportunity Act (WIOA) and is effective on the date of issuance. This policy applies to all current Local Areas interested in receiving subsequent designation and all current Local Boards interested in recertification under WIOA. This Directive finalizes Workforce Services Draft Directive Local Area Subsequent Designation and Local Board Recertification PY 23-25 (WSDD-245), issued for comment on March 13, 2023. The Workforce Development Community submitted five comments during the draft comment period. A summary of comments, including all changes, is provided as Attachment 2. This policy supersedes Workforce Services Directive Local Area Subsequent Designation and Local Board Recertification (WSD20-06), dated February 22, 2021. Retain this Directive until further notice. WIOA Sections 106 and 107 provide criteria for subsequent designation of Local Areas and recertification of Local Boards. Specifically, WIOA Section 106 requires the Governor to designate Local Areas within the state, and WIOA Section 107 requires the Governor to certify one Local Board for each Local Area. According to WIOA Section 106, a Local Area must have performed successfully. sustained fiscal integrity, and engaged in the regional planning process to receive subsequent designation. According to WIOA Section 107, a Local Board must have performed successfully, sustained fiscal integrity, and met membership requirements to receive recertification. The applications for the Local Area subsequent designation and Local Board recertification have been combined into one application. Approved applications will be effective July 1, 2023 – June 30, 2025.

WSD22-13 Selection of AJCC Operators and Career Services Providers-This policy provides the guidance and establishes the procedures regarding the selection of America's Job Center of CaliforniaSM (AJCC) Operators and Workforce Innovation and Opportunity Act (WIOA) Adult and Dislocated Worker Career Services Providers. This policy applies to all Local Workforce Development Boards (Local Board) and is effective immediately. This policy contains no state-imposed requirements. This Directive finalizes Workforce Services Draft Directive, Selection of AJCC Operators and Career Services Providers (WSDD-240), issued for comment on December 28, 2022.. The AJCC locations are the core of California's workforce system. The AJCC Operators and Adult and Dislocated Worker Career Services Providers play a critical role to ensure that AJCCs are serving as all-inclusive access points to education and training programs for a wide range of customers. Local Boards are required to conduct an open and competitive process to select their AJCC Operators (WIOA Section 121[d][2][A]). The Local Board, with the agreement of the Chief Elected Official and the Governor, may provide Adult and Dislocated Worker Career Services, or by awarding contracts. Although not required by statute, Local Boards are encouraged to use a competitive process to select their Adult and Dislocated Worker Career Services Providers, similar to the AJCC Operator, to promote efficiency and effectiveness of these roles by regularly examining performance and costs. All Adult and Dislocated Worker Career Services Providers must be in place and operating in the AJCCs no later than July 1, 2024. If a Local Board wants to provide Adult and Dislocated Worker Career Services, the local CEO must submit the Request for Approval to be an Adult and Dislocated Worker Career Services Provider application (Attachment 2) and the required supporting documentation to the CWDB by March 1, 2024, through the following method: Email <u>CWDBPolicyUnit@cwdb.ca.gov</u> Subject line Career Services Provider Application The local CEO will be notified in writing by June 1, 2024, regarding the status of the request. If

approved, the designation will be effective immediately

05.09.23 Ex Com Agenda Page 27 of 40

	<b>WIOA Waiver Guidance-</b> This policy provides the guidance and establishes the procedures regarding the implementation and utilization of Workforce Innovation and Opportunity Act (WIOA) waivers approved by the US Department of Labor (DOL). This policy applies to Local Workforce Development Boards (Local Board) and is effective immediately. This policy contains only state-imposed requirements. This Directive finalizes Workforce Services Draft Directive WIOA Waiver Guidance (WSDD-241), issued for comment on February 3, 2023. The Workforce Development Community submitted one comment during the draft comment period. A summary of comments, including all changes, is provided as Attachment 4. This policy supersedes Workforce Services Directive COVID-19 WIOA Waiver Guidance (WSD20- 13) dated June 9, 2021, and Workforce Services Information Notice WIOA Waiver for Out-of-School Youth Expenditure – PY 22-23 (WSIN22-06), dated July 26, 2022. Retain this Directive until further notice. Under WIOA Section 134(c)(3)(H)(i), a Local Board may reimburse the employer up to 50 percent of the wage rate of an OJT participant for the extraordinary costs of providing the training and additional supervision related to the training. This waiver would allow Local Boards to reimburse up to 90 percent of the wage rate of an OJT participant for the extraordinary costs of providing training and additional supervision related to the training if the business has 50 or fewer employees.
<u>WSD22-11</u>	<b>High Performing Boards-</b> This policy provides the guidance and establishes the procedures regarding criteria Local Workforce Development Boards (Local Board) must meet to be certified as a High Performing Board. This policy applies to all Local Boards and is effective immediately. This policy contains all state- imposed requirements. This Directive finalizes Workforce Services Draft Directive High Performing Boards (WSDD-243) issued for comment on February 9, 2023. The Workforce Development Community submitted two comments during the draft comment period. A summary of comments is provided as Attachment 2. This policy supersedes Workforce Services Directive High Performing Boards (WSD19-12), dated April 29, 2020. Retain this Directive until further notice. As outlined under the WIOA Section 107, Local Boards are established by the Governor in each Local Workforce Development Area (Local Area) of the state to carry out specific functions. These functions include developing a Local Plan, carrying out analyses of the economic conditions in the region and other workforce and regional labor market research and analysis, convening local workforce system stakeholders, engaging regional employers, and leading efforts to develop and implement career pathways within the Local Area. According to state law, recertification of High Performing Boards must occur midway through implementing the local and regional plans. State law also directs the Governor and the Legislature, as part of the annual budget process and in consultation with the CWDB, to annually reserve a portion of the WOIA 15 percent discretionary funds for the purpose of
	providing incentive funds to Local Boards certified as High Performing Boards. For program year (PY) 2021-22, \$100,000 was reserved to be divided equally among all those Local Boards identified as a High
	Performing Board.
Information N	Notices: https://www.edd.ca.gov/jobs and training/Information Notices.htm
WSIN22-42	<b>HIRE Initiative – Request for Applications-</b> The California Workforce Development Board (CWDB) is pleased to announce the Helping Justice-Involved Reenter Employment (HIRE) initiative, a new funding
	opportunity for community-based organizations and other non-profit organizations.
	The goal of this initiative is to increase employment opportunities and job mobility for California's reentry
	population. The HIRE initiative will provide funding for training, reskilling and upskilling, and supportive
	services for justice-involved individuals in California. Request for Applications will be available on the <u>HIRE</u> webpage on May 15, 2023. Applications must be submitted through the <u>Cal E-Grants portal</u> .
	Applications received after the posted due date will not be considered. Visit the <u>HIRE</u> webpage for more
	detailed information about the initiative, grant application process, timeline, deadlines, available
	funding, and other requirements. Additional grant information can be found on the <u>HIRE Request for</u>
	Applications.For questions about this initiative, contact the CWDB Solicitations team at <u>Solicitations@CWDB.ca.gov</u> . Please use "HIRE" in the email subject line.

<u>WSIN22-41</u>	CalJOBS <sup>SM</sup> Modernization Project in 2021 and service contract. The following information pro Workforce Services Information Notice 21-17. labor exchange, case management, and subgran These programs include the <i>Workforce Innovat</i> <i>Peyser</i> , and other federal and state workforce-r of record" for participant tracking, and federal the CalJOBS Modernization Project is to make customizable to the department's needs, includ administration and reporting requirements for s implementation of a new contract, the EDD mu Department of Technology's (CDT) project ap (PAL). The PAL provides an in-depth analysis	mployment Development Department (EDD) launched the is currently in the planning process for a new CalJOBS ovides an update to the information previously provided in CalJOBS currently uses an integrated web-based portal for at administration to support California's workforce programs. <i>tion and Opportunity Act</i> Title IB and Title III <i>Wagner</i> - elated programs. CalJOBS is California's recognized "system and state reporting for many of these programs. The goal of CalJOBS more user-friendly for all stakeholders, more e robust reporting features, and better facilitate the state and federal programs. To execute the planning and ust complete the required four stages of the California proval process, known as the Project Approval Lifecycle of the CalJOBS business requirements while ensuring clear ith state policies. Each stage requires the CDT's review and <b>Estimated Completion</b>
	8	
	Stage 1: Business Analysis	Fall 2021 (Completed)
	Stage 2: Alternatives Analysis	Winter 2024
	Stage 3: Solution Development Stage 4: Project Readiness and Approval	Fall 2024 Spring 2025
WSIN22-40	the CalJOBS Project Unit at CalJOBSProject@	pring 2025.For more information about this project, contact <u>edd.ca.gov</u> <b>cal Assistance SFP – PY 23-24-</b> The Employment
	Agency, announces the availability of up to \$1 Assessment (RESEA) Grant for the RESEA Co Year (PY) 2023-24. The RESEA CRTA grant innovation and system change in the RESEA p successful outcomes, and profound program in is to increase equity and employment opportun the RESEA CRTA PY 23-24 program awardees provider will assist program awardees with the accelerate employment strategies for those pop to employment. These funds will create common project challenges and improvements for proje- possess the capacity, relationships, and experti- accepted from non-profit organizations, founda institutions of higher education or consortium of organizations; business-related non-profit organizations intermediaries.Proposals must be received by 3 on May 23, 2023, at 10 a.m. PT. Pre-registration Registration page by May 23, 2023 by 9.am PT	p.m. on June 5, 2023. An informational webinar will be held on is required. Please register through the <u>Webinar</u> T. The EDD encourages applicants to submit a Notice of <u>WSBSFP3@edd.ca.gov</u> . To view this SFP, visit the <u>EDD</u>

WSIN22-39	ESE Technical Assistance Grant Programs SFP – PY 22-23-The Employment Development
<u>vv3IIv22-39</u>	
	Department (EDD), in coordination with the California Labor and Workforce Development Agency (LWDA), announces the availability of up to \$1.4 million from the <i>Workforce Innovation and Opportunity</i>
	Act (WIOA) Governor's Discretionary Fund for the Employment Social Enterprise (ESE) Technical
	Assistance (TA) funding opportunity for Program Year 2022-23 (PY 22-23). The ESE TA awardee will be
	responsible for providing meaningful technical assistance to ESE PY 22-23 program awardees as they plan
	and implement social enterprise projects that accelerate outcomes for underserved populations facing
	significant barriers to employment. The TA awardee will provide individualized assistance based on each
	program awardee's project focus, the unique barriers of the target populations being served, and the industry
	sectors and geographic regions involved. These efforts should support Social Enterprise intervention
	strategies that provide work-based learning, work experience, and the supportive services necessary to help
	improve employment outcomes. The ESE program will provide support to California's most vulnerable
	populations, transitioning participants into the workforce by placing them into supported employment
	settings that allow them to earn wages while improving their job skills and building work experience.
	Applicants must be organizations with the capacity, relationships, and expertise to deliver the necessary TA
	services statewide, including public workforce development agencies, human service or social service
	agencies, community-based organizations, business-related non-profit organizations, non-profit or for-profit
	social benefit corporations, labor organizations, workforce intermediaries, and organizations with
	operational components similar to those currently associated with the Social Enterprise model. Individuals
	are not eligible to apply. Proposals must be received by 3 p.m. on May 15, 2023. An informational webinar
	will be held on April 25, 2023, at 10 a.m. PT. Pre-registration is required. Please register through
	the Webinar Registration page by April 25, 2023 by 9.am PT. The EDD encourages applicants to submit a
	Notice of Intent to apply by May 2, 2023, at 12 noon to WSBGrants@edd.ca.gov. To view this SFP, visit
	the EDD Workforce Development Solicitations for Proposals webpage.
WSIN22-38	Treatment, Recovery, and Workforce Support – Grant Application Opportunity- The
	Substance Abuse and Mental Health Services Administration (SAMHSA), Center for Substance Abuse
	Treatment (CSAT) announces the availability of approximately \$1.9 million from the SUPPORT for
	Patients and Communities Act (Public Law 115-271) for the Treatment, Recovery, and Workforce Support
	Grant program. The Workforce Support program will fund evidence-based projects that provide much-
	needed assistance to individuals in either substance use disorder (SUD) or co-occurring disorder (COD)
	treatment and recovery, helping them to live independently and participate in the workforce. This program
	requires recipients to coordinate among state workforce development boards, local workforce development
	boards, state agencies responsible for a workforce investment activity, Indian Tribes, Tribal organizations,
	and state agencies responsible for carrying out SUD or COD prevention and treatment programs. Eligible
	applicants include: state or local development boards, government agencies, tribal entities, education
	organizations, and non-profit organizations. Award recipients will be expected to ascertain gaps in the
	workforce and coordinate statewide employment and training activities for participants enrolled in their
	program with SUD in treatment and recovery. The Workforce Support Notice of Funding Opportunity
	(NOFO) was released on March 28, 2023. Applications must be submitted by no later than May 30, 2023.
	For more information about this grant opportunity, visit the <u>SAMHSA</u> website to review the complete
	description of funds available, eligibility requirements, and links to the grant application. For other
	questions, email <u>FOACSAT@samhsa.hhs.gov</u> .
WSIN22-37	PY 2021 Performance Scores-s described in Training and Employment Notice (TEN)
	No. <u>14-21</u> , Workforce Innovation and Opportunity Act (WIOA) Core Program Performance Accountability
	Assessment, the Department of Labor (DOL) evaluated statewide performance scores for Program Year
	(PY) 2021. As described in Calculating Local Area Performance and Nonperformance (WSD20-02), the
	state calculated the PY 2021 performance scores for all Local Workforce Development Areas (Local
	Areas).In alignment with TEN 14-21 and WSD20-02, the DOL is only requiring states to achieve a
	performance score of 50% or higher for the following performance measures for PY 2021: For additional
1	
	information and definitions on performance measures, please reference Performance Guidance (WSD22-
	01).Nonperformance occurs when the performance scores for Employment Rate 2 <sup>nd</sup> Quarter after Exit and/or
	<u>01</u> ).Nonperformance occurs when the performance scores for Employment Rate 2 <sup>nd</sup> Quarter after Exit and/or Median Earnings for a program is below 50%. Local Areas should review their PY 21 performance scores in
	<u>01</u> ).Nonperformance occurs when the performance scores for Employment Rate 2 <sup>nd</sup> Quarter after Exit and/or Median Earnings for a program is below 50%. Local Areas should review their PY 21 performance scores in the attached Adult, Dislocated Worker, and Youth Performance Scores documents.
	<u>01</u> ).Nonperformance occurs when the performance scores for Employment Rate 2 <sup>nd</sup> Quarter after Exit and/or Median Earnings for a program is below 50%. Local Areas should review their PY 21 performance scores in the attached Adult, Dislocated Worker, and Youth Performance Scores documents. Nonperformance outcomes may lead to sanctions for the Local Area. Please review WSD20-02 for more
	<u>01</u> ).Nonperformance occurs when the performance scores for Employment Rate 2 <sup>nd</sup> Quarter after Exit and/or Median Earnings for a program is below 50%. Local Areas should review their PY 21 performance scores in the attached Adult, Dislocated Worker, and Youth Performance Scores documents. Nonperformance outcomes may lead to sanctions for the Local Area. Please review WSD20-02 for more information about how sanctions will be applied when Local Areas are nonperforming. If you have any
	<u>01</u> ).Nonperformance occurs when the performance scores for Employment Rate 2 <sup>nd</sup> Quarter after Exit and/or Median Earnings for a program is below 50%. Local Areas should review their PY 21 performance scores in the attached Adult, Dislocated Worker, and Youth Performance Scores documents. Nonperformance outcomes may lead to sanctions for the Local Area. Please review WSD20-02 for more

WSIN22-36 EMS Intermediary Grant Programs SFP – PY 22-23–The Employment Development Department (EDD), in coordination with the California Labor and Workforce Development Agency (LWDA), is pleased to announce the award of \$7,934,375 from the State of California General Fund for the Emergency Medical Services (EMS) Intermediary Program Year 2022-23 Solicitation for Proposal (SFP). These funds will support the preliminary research and planning, development, and implementation of pilot EMS training programs. The awarded organization will facilitate the development, implementation, and operations of emergency medical technician (EMT) recruitment and training programs across the State of California. The EMS Intermediary will accelerate the development of workforce development resources to populations throughout California that have historically faced significant barriers to employment and community services. This SFP and the forthcoming Targeted EMS Corps program SFP aims to create innovative and accessible opportunities to recruit, train, hire, and advance an ethnically and culturally inclusive health and human services workforce with improved diversity and higher wages. These programs will increase the number of qualified EMTs in local healthcare economies, which will place participants in good quality jobs and careers, as well as strengthen the healthcare system against future potential public health catastrophes. The EDD expects the performance period to be between 48 - 54 months. Information about the awardee and descriptions of their project is available on the EDD Workforce Development Solicitation for Proposals webpage. If you have questions regarding the EMS Intermediary solicitation, please email WSBSFP1@edd.ca.gov.

Enrique Arreola, Deputy Director San Benito County Workforce Development Board (WDB)

5/01/2023 Date



## 1111 San Felipe Road, Suite 107, Hollister, CA95023

Office: (831) 637-JOBS (5627) • (831) 637-9293 • FAX (831) 637-0996

## <u>PY 2021 Performance Scores</u> <u>Workforce Information Notice 22-37</u> Issued: April 4, 2023

*Workforce Innovation and Opportunity Act (WIOA) Core Program Performance Accountability Assessment, the Department of Labor (DOL) evaluated statewide performance scores for Program Year (PY) 2021. As described in Calculating Local Area Performance and Nonperformance* (WSD20-02), the state calculated the PY 2021 performance scores for all Local Workforce Development Areas (Local Areas).

In alignment with TEN 14-21 and WSD20-02, the DOL is only requiring states to achieve a performance score of 50% or higher for the following performance measures for PY 2021:

- Employment Rate 2<sup>nd</sup> Quarter After Exit
- Median Earnings

## California's PY 2021 Final Performance Score

Program	Employment Rate	Employment Rate	Median Earnings	Median Earnings
	2 <sup>nd</sup> Quarter After	2 <sup>nd</sup> Quarter After	Adjusted Level of	Performance
	Exit Adjusted	Exit Adjusted Level	Performance	Score
	Level of	of Performance		
	Performance			
Adult	77.2%	85.1%	\$5,863	132.8%
<b>Dislocated Worker</b>	76.8%	84.8%	\$7,406	121.1%
Youth	65.2%	111.7%	\$3,039	161.5%

#### San Benito Performance Scores

_				
Program	Employment	Employment Rate	Median Earnings	Median Earnings
	Rate 2 <sup>nd</sup> Quarter	2 <sup>nd</sup> Quarter After	Adjusted Level of	Performance
	After Exit	Exit Adjusted Level	Performance	Score
	Adjusted Level	of Performance		
	of Performance			
Adult	91.2%	92.3%	\$5,814	167.5%
Dislocated Worker	85.7%	77.8%	\$7,060	114.5%
Youth	105.6%	82.1%	\$5,132	154.9%



ADA / Equal Opportunity Employer / Program Auxiliary Aids and Services are available upon request to individuals with disabilities. TTY access call: (831) 637-3265



# San Benito County Workforce Development Board

GRANT UPDATES REGIONAL EQUITY & RECOVERY PARTNERSHIP PRISON TO EMPLOYMENT 2.0 MAY 5, 2023

America's Job Center

## Regional Equity & Recovery Partnership (RERP)

-North Central Coast Region received funding in the amount of \$1,150,000

-Workforce Boards Include Monterey, Santa Cruz, and San Benito County with Monterey County as the lead applicant.

-Term: March 7, 2023 – October 31, 2025.



## Regional Equity & Recovery Partnership (RERP)

PERP invests in partnerships to support high road approaches to existing sector strategies and career **pathway** programs. "High Road" is a set of economic and workforce development strategies to achieve economic growth, economic equity, shared prosperity, and a clean environment.

The strategies include:

- improvement job quality and job access, including for women and people from underserved and underrepresented populations;
- 2. meet the skill and profitability needs of employers; and
- 3. meet the economic, social, and environmental needs of the community.

America's Job Center

2

## Regional Equity & Recovery Partnership (RERP)

RERP Amounts Allocated to WDBs:	ACWDB	5	CCWDB	S	CCWDB	1	TOTALS
Case Management @ \$3,500 ea.	\$ 171,500	\$	171,500	\$	80,500	\$	423,500
Training@ \$4,500 ea.	\$ 189,000	\$	144,000	\$	72,000	\$	405,000
Supportive Services	\$ 6,400	\$	6,400	\$	3,200	\$	16,000
Certifications	\$ 18,665	Ş	14,000	\$	7,335	\$	40,000
Administration Funds	\$ 97,365	\$	12,000	\$	5,635	\$	115,000
Subtotals	\$ 482,930	\$	347,900	\$	168,670	\$	999,500
Staff Travel	\$ 1,500			-		\$	1,500
Regional Meetings	\$ 4,500					\$	4,500
Regional Organizer	\$ 64,500					ŝ	64,500
RERP Admin. Amount to be Allocated to North Central Coast Region Community Colleges	\$ 80,000					\$	80,000
Total RERP Allocations	\$ 633,430	\$	347,900	\$	168,670	\$	1,150,000

1

1

## Regional Equity & Recovery Partnership (RERP)

RERP WDB Participant Goals:	MCWDB	SCCWDB	SBCWDB	TOTALS
Numbers to be Enrolled	49	49	23	121
Numbers to be Trained	42	32	16	90

RERP Community College Administrative Services	Numbers to be Trained	Admin. \$
lartnell College	10	\$20,000
Nonterey Peninsula College	32	\$20,000
Cabrillo College	32	\$20,000
Gavilan College	16	\$20,000
Totals	90	\$80,000

of Calife


5



## Regional Equity & Recovery Partnership (RERP)

ERP WDB Participant Goals:	MCWDB	SCCWDB	SBCWDB	TOTALS
lumbers to be Enrolled	49	49	23	121
lumbers to be Trained	42	32	16	90
RERP Community College Adm Allocations	inistrative Serv	ices	Numbers to be Trained	Admin. \$
Hartnell College	10	\$20,000		
Monterey Peninsula College	32	\$20,000		
Cabrillo College	32	\$20,000		
Gavilan College			16	\$20,000
		Totals	90	\$80,000
America's <b>Job</b> Center			I	

6



## Regional Equity & Recovery Partnership (RERP)

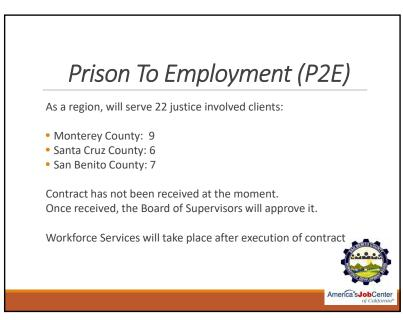
Vocational Trainings are being provided by the regional community colleges (Gavilan, Hartnell, Cabrillo, and Monterey Peninsula).

Trainings Include:

- Cyber Security
- Healthcare- Community Health Worker, Medical Assistant
- IT Essentials
- Tech Support Program
- Hospitality- Culinary Arts
- Welding
- Other....



9



## Prison To Employment (P2E)

The P2E proposal was submitted in December of 2022 with a request of \$650,000 to serve Justice involved individuals.

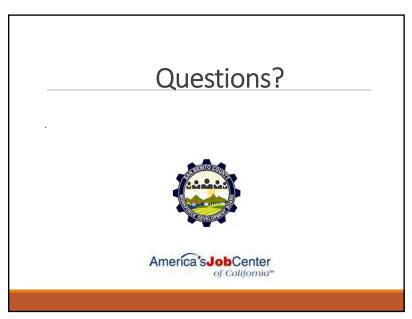
The State approved an award of \$321,458.27 for the North Central Coast Region:

- Monterey County: \$102,730
- Santa Cruz County: \$77,048
- San Benito County: \$141,680.27

Lead Applicant: San Benito County



10



# **Articulating Career Pathways**



## **Occupation: Medical Assistant**



05.09.23 Ex Com Agenda Page 36 of 40

# **Project Synopsis**

The California Workforce Association, in partnership with the Employment Development Department, conducted a scan of sector partnerships across the State of California. We found that there are over 140 sector partnerships between the 45 Local Workforce Development Boards (LWDBs). Of those 45 LWDBs CWA selected 6 piloted LWDBs based on geography, demography, and Board capacity, to expand the sector partnerships already implemented in the region through components of technical assistance.

CWA and the North Central Coast region, that comprises of Monterey Bay, Santa Cruz, and San Benito counties, identified the career mapping process as a form of technical assistance that would expand occupational opportunity and partnerships in the healthcare sector, specifically the medical assistant occupation.

The demand for medical assistant in North Central Coast region, is high due to an aging population, advancements in healthcare technology, and an increase in chronic illnesses. This leads to a growing need for qualified and skilled medical assistants to help with providing quality care to patients in the region.

The career mapping process, that CWA began early in 2022, consists of researching curriculum in available community colleges, adult schools, and universities within the region, and identifying certificates and degrees that align with in-demand occupations that have been selected by the LWDB. CWA establishes a career map based on work experience and level of education, and vets that curriculum and career map with employers that offer those in-demand occupations. Based on the feedback from the employers, the model is adjusted and discussion around tactics on how we can connect these opportunities to vulnerable populations like English Language Learners, Justice involved individuals, dislocated workers, and youth through outreach and marketing strategies transpires.

The strategies and tactics that we foresee utilizing are career map graphics (see page 5) that reflect the wage, career growth, and educational level of entry, then distributing these career map graphics on platforms like social media, high school career fairs, AJCCs, libraries, local restaurants, essentially any entity that is willing to be a partner to assist in workforce and economic expansion in the region so that the parents, local elected officials, stakeholders, and your clients can envision these occupations as a realistic opportunity in their communities.

# **Medical Assistant Career Pathway**

# **Program Overview & Competencies**

The Medical Assisting program entails a wide variety of instruction in all aspects of a medical office, including hands-on patient care and administrative office procedures. Many medical assistants work in the "back office" where they assist physicians and manage the flow of patients. The ability to also fill administrative positions makes medical assistants especially valuable to a medical office. This is truly a "Jack-of-All-Trades" profession.

Below are the pre-requisites, skills learned, course/unit requirements and program learning outcomes needed to obtain a medical assistant associates degree and/or certification in educational institutions in the North Central Coast region

Pre-Requisites			
<ul><li> 18 years of age</li><li> High School Diploma</li><li> Pass drug/background che</li></ul>		keyboarding al Terminology	
<ul> <li>Skills Learned</li> <li>Systemic Foundations of Med</li> <li>Practical use of medical softw</li> <li>Common medical signs/symp</li> </ul>	ical Language • vare	Medical pathologies Practical approach to diagnostic tests and treatments by medical specialty Advanced Med Term/Human Body	<ul> <li>Entry and Advanced Clinical Skills</li> <li>Medical Assisting Essentials</li> <li>Administrative Skills</li> <li>Health Care Communications</li> </ul>
Course & Unit Requirement	s - at least 30 units & 18	80 externship hours	
Advanced Medical	<ul><li>Medical Law &amp; Ethics</li><li>Phlebotomy</li><li>MEDA (Medical Assistir</li></ul>	<ul> <li>Entry to Lab</li> <li>Essentials</li> <li>100-140</li> <li>Healthcare communic</li> </ul>	<ul><li>Administrative</li><li>CABT</li><li>cation</li></ul>
Program Learning Outcome	S		

## Program Learning Outcomes

- Perform safe, competent, and responsible patient care and medical office procedures within the ethical and legal parameters of a medical assistant.
- Locate, use, and refer to credible professional and technical resources as needed in patient care and day-to-day office business.
- Apply observation, adaptability, critical thinking, and problem-solving techniques to continuously improve patient care, administrative operations, and staff relations in the medical office.
- Succinctly and accurately communicate and follow through with patients and members of the healthcare team using various modalities, including up-to-date computer technology.
- Implement efficient time-management techniques to ensure smooth patient flow in a medical office.

# **Medical Assistant Career Pathway**

# **Occupations, Industry, & Employers**

Employers

According to the California Employment Development Department (EDD), the healthcare and social assistance sector is one of the largest industries in the region, accounting for over 18% of total nonfarm employment as of December 2021. EDD also reports that healthcare practitioners and technical occupations, such as registered nurses, physicians, and medical assistants, are among the top occupations in the region.

Employers				
Kaiser Permanente	Sutter Health	n Dignit <u>.</u>	y Health	Watsonville Community Hospital
Monterey Bay Eye Center	UC Santa Cru		Benito oundation	Camino Healthcare
Cypress Healthcare Partners	Pinnacle Healtho	e e e e e e e e e e e e e e e e e e e	y Hospital of y Peninsula	Salinas Valley Memorial Healthcare System
Occupations				
Medical Assistant	Administrative Medical Assistant	Patient Care Technician	Pharmacy Technician	Medical Doctor

# **Medical Assistant Career Pathway**

The career pathway below represents a typical career pathway for a Medical Assistant based on their level of education and work experience

